

REALLY? 30 YEARS ALREADY?

Time flies – and quite honestly, Sepp and I had no idea where Nitro would be 30 years later when we started working on the first product line in 1989 and finally founded the brand in 1990. We were just stoked that snowboarding had already come this far at that point and we'd actually be running our own snowboard company.

Being able to dream up whatever board you wanted and actually seeing it come alive was the biggest thrill – and still is to this day. It may sound pathetic, but I still get stoked seeing someone using one of our products. The fact that this person has spent their hard-earned money on a piece of equipment we have designed and produced is humbling and makes me proud of our team.

We take this responsibility quite seriously and will continue to do what we did with the past 30 product lines: Turn our dreams into reality and make sure that our customers experience the same joy and excitement riding as we had designing and testing.

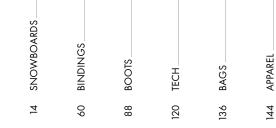
Have a great winter,

TOMMY DELAGO
Co-Founder/President




















1990 **30** 2020

Nitro was founded by Thomas Delago and Sepp Ardelt in 1990 at Vera's Cafe in Seattle, Washington. Two snowboarders who were interested in progressing their passion for being in the mountains, by creating their own products and technologies to make snowboarding more accessible for everyone.

WHAT GOT US HERE



SNOWBOARDING IS WHAT GOT US HERE AND GIVING BACK TO SNOWBOARDING IS WHAT KEEPS US HERE. WE ARE DEDICATED TO DEVELOP THE BEST PRODUCTS, ACT LIKE A FAMILY, MAKE CONSCIOUS DECISIONS, AND ENCOURAGE PEOPLE TO BREAK OUT OF THEIR EVERYDAY ROUTINES AND DO SOMETHING WORTH REMEMBERING.

We take pride in supporting the retailers, community, and structure that has gotten snowboarding to where it is today, by not selling direct online. We believe it is important to share the profits with every level of the snowboard community from Local Distributions, Reps, Retailers, Shop kids, and Team Riders - these are the key people building and sustaining our local snowboard communities.

We believe this helps support the local snowboard communities to continue to thrive and get more young rippers out on the mountain, and to keep the snowboard legacy strong and bright for decades to come. Snowboarding is a multilevel community and we do our best to support these micro and macro communities though our kid's camps, Run To The Hills Events, team riders, supporting snowboard media, snowboard enthusiasts, to snowboard park sponsorships, and grassroots level sponsorships.

WHAT KEEPS US HERE

The search for new ideas, the hunt for the best product, the perfect ride, accelerating the endless patch of progression, being creative and moving fast, chasing the next evolution, living the uncertain adventure of the snowboarding industry. Also getting to ride fresh pow when others check their emails. Being part of a community that shares the same rage of enthusiasm and supportive nature is one of the most inspiring reasons to continue for another 30 years - we are all in this together!

BEST PRODUCTS

We are constantly working on making products that make it easier, more fun, affordable and enjoyable to go snowboarding, while focusing on progressing the technology and design to help the progression of snowboarding our team riders and employees demand. When you snowboard you have the freedom to go anywhere and we use this same mindset while searching for new technologies, creative designs, artwork, and developing our products.

ACT LIKE A FAMILY

Since day one, Nitro has been run like a family. Everyone of the 16 employees has equal opportunity to give their input and transparency is something we take pride in. Everyone is in this for the same reason - snowboarding. Trust and loyalty are key components to why Nitro is able to stay true to its core values of running the business like a family. We strive to treat our team riders, distributions, reps, retailers, and snowboarders with respect, loyalty and trust, because we believe snowboarding is built on friendships made on and off the mountain through a mutual respect for our local and global communities.

Team riders are some of the most important members of the Nitro family because these are the guys and girls who help us progress product, content, events, and initiatives in the right and relevant direction, which allows us to stay authentic and engaged in the ever-evolving world of snowboarding.

MAKE CONSCIOUS DECISIONS

We know that the community and environment is what allows us and our fellow snowboarders to enjoy deep pow days, early morning groomers, and lift rides or split tracks any day of the week, so we consciously question ever process to see how we can improve a sustainable future for the snowboard community. We know that building our products create pollution to our environment, so we continuously work to reduce and off-set these effects. This



philosophy does not only apply to our eco-initiative, but also to the business side - we are always looking for ways to strengthen the current snowboard retail and community landscape to make sure future generations will have the same passionate people involved in their snowboard scene as we did.


ENCOURAGE PEOPLE

Everything we do from product to content should motivate people to break out of their daily routines and go snowboarding. Through fun and userfriendly products, creative designs, authentic interactions, inspiring content, constant searching for the next ground breaking technology, and showcasing how fun and inclusive snowboarding is we are committed to get as many people doing turns as possible.









NITRO SNOWBOARDS

DEALER MARKETING SUPPORT



INFOCUS PRODUCTS

Our goal is to support the snowboard retail community the best we can. One way we're doing this is by releasing a weekly "InFocus" message containing relevant snowboarding content along with assets to help support our key product stories, upcoming events, movies, and projects. This InFocus communication will support our retailers with the tools and assets they need to motivate their local community and tell the correct stories about the products they have in store.

With a snowboard product line and team as wide and deep as ours, we have realised that it is important to work closely with our fellow snowboarder enthusiasts, the shops, to let them know what key products, technologies, events, and stories we will be promoting during the season. This season we will be communicating and focusing on creating stories around the snowboards that help inspire people to go snowboarding, that are team inspired, and that motivate people to push their own limits or just try a new style of snowboarding.

QUIVER SERIES

Bryan Fox and Austin Smith continue to create and expand the fun shape collection with an inspirational purpose together with OG shaper Thomas Delago.

BEAST

Designed to motivate progression by, Kleveland, Ettala, Thorgren, and Bergrem, the world´s best freestyle snowboarders.

MTN X GRIFF

TAll-mountain enthusiast Griffin Seibert is bringing back the All-Mountain snowboard movement and we are 100% behind him.

TEAM EXPOSURE

The base says it all. This board is a tribute to our upcoming team movie and all those people out there who break free from their daily routines and go snowboarding.

FATE

We want to continue to motivate as many women as possible to go snowboarding through authentic stories, team riders, and products. We make content and product for women who snowboard.

KID'S SQUASH

Finally! A fun, modern shapes also for kids! Our goal is to get more kids to the mountain, and more importantly we want to teach them the joys of turning and floating in pow!

TEAM PRO BINDINGS

The team asked for it and we built it. This will be the binding most of the team will be riding this season, so expect to see this all over the mountain in real life and through your phone.

WMNS IVY BINDINGS

The lvy has become a staple in the women's binding world, so we will be working with our team riders to create projects that help motivate more women to experience the lvy comfort and enjoy longer days on the mountain

CAPITAL TLS BOOTS

After our team trip to Lofoten, Norway last season while filming for our new movie, the team riders and our development team demanded a new high-end versatile boot that was equipped for long distance summits and hold its own in the big park. This will be the go-to boot for most of the team from Marcus Kleveland to TM Splitboarding enthusiast Knut Eliassen.

NEW WOMEN'S BIANCA TLS BOOTS

When the women on the team ask for a more comfortable boot, we listened because we know they are the ones out there standing in the snow day after day no matter the temps searching for the next hit, slash, or line. We have packed all of our R&D resources and technologies into this new boot to help women stay out longer and be more comfortable.

INFOCUS MEN & WOMEN TECHNOLOGIES

Over the last 30 years we have created a lot of industry standards within the board, boot, and binding technologies, and we are proud to communicate our favorite features that help snowboarders of any skill level have a better day on the mountain.

Boards Construction, Shapes, and Railkiller Edges

Bindings Fit, Mini Discs, Air Dampening, Cable Reinforced Connectors







Run To The Hills events, and through our Team Movies. Snowboarding is

Nitro is here because of these communities so we are going to focus on supporting them this season.

30 YEARS OF NITRO SNOWBOARDS

To celebrate this landmark in our history we will be creating and releasing heritage pieces to showcase and highlight our journey and ever growing

passion for snowboarding from 1990 to the present day. We are proud of what we have accomplished and even more so honored that the

snowboard community has allowed us to come so far.

built on communities and retailers build and curate these communities -

OFFLINE - A NITRO SNOWBOARD MOVIE

We are more than stoked to announce that we will be making another full-length snowboard movie. Showcasing the joy of snowboarding through our team riders authentic passion, with only one goal in mind - to motivate the viewers to instantly go snowboarding, plus have a lot of fun together while making the movie. Set to be released Fall 2019 the movie will be built on adventures, friendships, progression, laughs, good times, powder, streets, groomers, slushy parks, guys, girls, young, old, bails and relatable snowboarding.

RUN TO THE HILLS - TURNING & BURNING EVENTS

Our goal is to get more people to escape their daily lives and up on the mountain to do something worth remembering. This year the Run To The Hills movement is teaming up with our Carver Crüe product initiative which means we will be organizing, promoting, and hosting a new grassroots style carving event worldwide. This is worldwide event is only possible through the help of our 30+ distributions and their local retailers. In an effort to help support the local snowboard communities, we will be on the mountain, creating videos, creating content, and spreading the good times of snowboarding through our social media channels all season long. The idea is simple get low and go fast!

PRODUCT VIDEOS

In an effort to create a tool that helps our retailers on multiple levels we will be making a new season of in depth product videos of every hardgoods product. These videos will be posted online and also available for any retailer to use on their channels. The reason for these videos is simple to help strengthen the knowledge and help our retailers equip the right gear on their local snowboarders.

QUIVER FIRETRUCK

We are forever inspired by team rider Austin Smith, and this season he will be traveling the Western part of North America in his customized "tiny home" Firetruck. Austin and his Firetruck will be a traveling Quiver Demo

centre, snowboard dream station, and to the core motivator to get people to Run To The Hills - we are proud to be supporting Austin with this project and will be collaborating with his firetruck initiative for seasons to come.

FREE OF RIGHTS PHOTO VIDEO CONTENT

The Nitro free of rights photo and video library (www.nitro-marketing. com) is our content portal where we have hundreds of photos, videos, and content for our retailers to use as they wish to help them promote their Nitro products, but more importantly inspire their local snowboard community to go snowboarding.

ORGANIZING LOCAL EVENTS WORLDWIDE RUN TO THE HILLS









THANK YOU SNOWBOARDING


We owe everything we have done in the past and what we plan on doing in the future to the community of snowboarders all around the globe. Snowboarding would be nothing without the passion and community created by all of the local snowboarders, shop owners, resorts, weekend warriors, and everyone who has ever dared to stand sideways. We have always and will continue to create events around the world that bring snowboarders together, because everyone knows its more fun to ride with friends. Creating events and content that bring snowboarders together either on the mountain or through your phone is a way for us to give back to snowboarding and everyone involved.

Whether you want to join us this winter on the mountain at one of our Good Times Camps, learn tricks at one of our Nitro Sponsored Snowboard parks, or by just joining one of our online community we will try our best to keep motivating and contributing to the snowboard community. Join us this winter and Run To The Hills!

RUN TO THE HILLS

What are you waiting for? Join us this winter and make an effort to drop the boring day to day tasks and run to the hills to create memories that are worth remembering. In an effort to create a movement to get people up on the mountain and go snowboarding we will be hosting Run To The Hills events at local mountains around the globe to help bring the snowboard community together and rip some turns. Every event will be different, but the concept is the same - bring snowboarders together to ride, chill, good times and strengthen the community.

Join us this winter for some good times on a mountain near you, and hopefully learn a new trick, make a new friend, spray a ski patrol, or try some new shapes!











Hyped!, The Bad Seeds, Boom, 28 Winters, and now we are proud to announce we are currently in the making of our next NITRO TEAM MOVIE. A full length featured film that showcases the break snowboarding provides from today's fast pace reality. Together with our world-class Snowboard Team and other snowboard enthusiasts we will showcase the joy and freedom snowboarding provides no matter what the snow is like - through the classic Nitro Team Movie vibe full of adventures, comedy, amazing tricks, friendships, and motivating snowboarding. A snowboard movie that is interesting and inspiring to the core, the regular, and the nonsnowboarders. This film will challenge the conventional snowboard film format and set out to inspire people to go out and do something worth remembering through snowboarding.











NITRO FAMILY



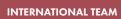


GLOBAL TEAM

Eero Ettala Bryan Fox Austin Smith Marcus Kleveland Elias Elhardt Jeremy Jones Victor De Le Rue Christy Prior Zoi Synnott Benny Urban Torgeir Bergrem Sam Taxwood Dominik Wagner Marc Swoboda Markus Keller Sven Thorgren Nils Arvidsson Denis Leontyv Wang Lei Griffin Seibert








Ludvig Billtoft Laurie Blouin Lucas Baume Jared Elston Ana Rumiha Jan Scherrer Michael Schaerer Simon Gschaider Toms Petrusevics Jamie Nicholls Miyabi Onitsuka Nico Bondi

NORTH AMERICA TEAM

Jack Cherniawsky Rory Bruder Darcy Keller Ryan Pluche Jack Dawe Sean Marko

Logan Short Craig Gouweloos Trevor Otterson

BOARDS SEASON 19/20











My name is Lorenz Holder and I'm a

snowboard photographer from Munich, Germany. Over the years, my job has allowed me to travel the world and experience a lot different countries with

and without snow.

Last September, I was asked to travel to Taiwan to see and experience what the term "Made in Taiwan" actually means, and where and how Nitro Snowboards are made.

I was more than stoked to be able to travel to this country, because it's a bit uncommon for a snowboard photographer to go to a climate zone where you have rainforests and super warm temperatures. On the other hand, I was a bit skeptical, because I had never been to a manufacturing facility in Asia and with what you sometimes hear in the media, I was not sure what to expect.

I received my plane ticket and the destination was "Taichung-Ching Chuang Kang Airport". Wow! I've never really heard a name like that before and I saw myself already flying into a city full of factories, dirty air and pollution, because Wikipedia informed me that this city is one of the biggest industrial areas in Taiwan.

So there I was – just landed in Taichung-Ching Chuang Kang. I was literally absorbing everything in from my car window view during the 30-minute drive to the hotel. I was really impressed – the city looked more like an international metropole with nice boulevards, restaurants and theaters. Nothing like the stereotypical eastern manufacturing city I was expecting. Over the next few days this realization really manifested in my mind: Taiwan is a diverse and beautiful country!

Why was I here again? Yes – I wanted to see where and how Nitro Snowboards are made.

































The next morning, Tommy and I drove to the factory which is located in the countryside about an hour outside of the city. The owner gave me a factory tour and Tommy explained the dozens of steps needed to produce a snowboard. I was impressed by how much manual work goes into each board and by the positive atmosphere in the factory. Quite amazing to see boards built while outside bananas are growing on the trees!

Since Tommy had to get some work done with the various departments, I used the time to stroll around the buildings alone and explore with my camera – I hadn't expected this was possible, but the management and workers had no objections and I was greeted with smiles everywhere.

I spent two days in the factory and witnessed every step of how a snowboard is built: from the first wood selection to the final boxing and shipping. It was a cool thing to see Quivers, Teams and other boards in the making and how closely Tommy and his team interacts with managers and workers to make sure everything is built the right way.

The second day of our stay ended in a big Moon Festival party, one of the bigger social events of the year. The factory provided free food and drinks for all employees and their families and all suppliers came to join the party. There was a huge Karaoke truck with PA and lighting equipment and the owner, managers and even Tommy had to perform a few songs for the workers. Lots of good Times and drinks that night!


For the weekend, Tommy and I took the train to the east coast to see some more of the countryside. The ride was just breathtaking, since Taiwan has a big mountain range running from north to south with over 100 peaks above 3,000 m. We were also hoping to find surf and got lucky for the two days we spent there. How cool is that – developing new snowboards during the week and going for a couple of surf sessions on the weekend...

So if you ever get the chance to go to Taiwan, do it without any hesitation. And note to myself: "Get rid of your stereotypes!" - Lorenz Holder



SHAPEOLOGY SINCE 1990







N

BOARD



165 161 156 163 159 163 159 155 162 159 156 162 159 156 166 163 160

All Mountain Series

Team Exposure Gullwing

Team



152



162 wide

165 wide 159 wide 157 wide


162

159

157

155

N



162 wide

165 wide 159 wide 157 wide 159

157


155



MEN'S BOARDS















QUIVER SERIES BY BRYAN& AUSTIN

Functional unique shapes to provide you with a better experience for those powder days at home, early morning groomers, banked slalom events, or just ripping the backside of your favorite mountain destination. The seventh season of the Nitro Quiver Series is one for the books with new sizes and models: the 203cm Quiver Cannon, the Banker, and the FinTwin. Tommy Delago, founder of Nitro snowboards teamed up with Bryan Fox & Austin Smith once again to shake things up - They decided to create a Quiver Series that offers a board shape, flex, sidecut for every fun type of snowboarding, while they all tie together with a simple graphic concept created by Bryan Fox and Austin Smith to allow you to keep these boards in your own personal quiver for years to come. The purpose and goal of the Quiver series is to provide a more fun and exciting ride during a powder day, banked slalom event, or any other day than the ride your standard all-mountain or freestyle board can offer. Snowboarding is all about having fun and that is exactly what the Quiver series has been about since day one.





CANNON

Bigger Is Even Better

QUIVER SERIES

CHARACTERISTICS

SHAPE: TAPERED SWALLOWTAIL

CAMBER: CAM-OUT WIDTH: MID-WIDE FLEX: ALL TERRAIN
SIDECUT: PROGRESSIVE

SPECIAL FEATURES
POWERCORE II **BI-LITE LAMINATES** SINTERED SPEED FORMULA HD BASE

1 2 3 4 5 6 <u>**7**</u> 8 9 10

RIDING STYLE



■ Backcountry All Mountain

■ Park



SLASH

Shaped For Pow, Equipped For Carving

QUIVER SERIES

CHARACTERISTICS

SHAPE: TAPERED DIRECTIONAL

ROCKER: CAM-OUT WIDTH: MID-WIDE FLEX: ALL TERRAIN
SIDECUT: PROGRESSIVE

SPECIAL FEATURES

3D BALSA CORE **BI-LITE LAMINATES**

SINTERED SPEED FORMULA HD BASE

1 2 3 4 5 6 **7** 8 9 10

RIDING STYLE

FLEX



■ Backcountry

■ All Mountain

Park







163



3->0€





QUIVER SERIES

CHARACTERISTICS

SHAPE: ASYMMETRICAL TWIN CAMBER: CAM-OUT WIDTH: MID-WIDE ALL TERRAIN FLEX:

SIDECUT: DUAL DEGRESSIVE

SPECIAL FEATURES
POWER PODS POWERCORE II REFLEX CORE PROFILE **BI-LITE LAMINATES** SINTERED SPEED FORMULA HD BASE



1 2 3 4 5 6 <u>**7**</u> 8 9 10

RIDING STYLE



■ Backcountry ■ All Mountain

Park

FUSION

A Timeless Shape Offering Endless Possibilities

HITRO

BRIAN AUSTIN

QUIVER SERIES

CHARACTERISTICS

SHAPE: DIRECTIONAL TAPERED

CAMBER: CAM OUT WIDTH: MID-WIDE ALL-TERRAIN FLEX: SIDECUT: PROGRESSIVE

SPECIAL FEATURES

POWERCORE II REFLEX CORE PROFILE **BI-LITE LAMINATES** SINTERED SPEED FORMULA II BASE

FLEX

1 2 3 4 5 6 **7** 8 9 10

RIDING STYLE



■ Backcountry

All Mountain

Park



163 157







BANKER

Engineered For Speed

QUIVER SERIES

CHARACTERISTICS

SHAPE: DIRECTIONAL CAMBER: TRÜE WIDTH: MID-WIDE ALL-TERRAIN FLEX: SIDECUT: PROGRESSIVE

SPECIAL FEATURES

POWERCORE II REFLEX CORE PROFILE **BI-LITE LAMINATES** SINTERED SPEED FORMULA II BASE



1 2 3 4 5 6 7 **8** 9 10

RIDING STYLE



■ Backcountry ■ All Mountain

Park



POW

Experience Powder Surfing

QUIVER SERIES

CHARACTERISTICS

SHAPE: TAPERED SWALLOWTAIL

NITRO

BRUAN AUSTIN

CAMBER: TRÜE WIDTH: WIDE ALL TERRAIN FLEX: SIDECUT: PROGRESSIVE

SPECIAL FEATURES

POWERCORE **BI-LITE LAMINATES**

PREMIUM EXTRUDED FH BASE



FLEX

1 2 3 4 5 6 <u>**7**</u> 8 9 10

RIDING STYLE



All Mountain

Park











Shorter, Wider, Better

QUIVER SERIES

CHARACTERISTICS

SHAPE: TAPERED SWALLOWTAIL CAMBER: CAM-OUT

WIDTH: MID-WIDE FLEX: ALL TERRAIN SIDECUT: PROGRESSIVE

SPECIAL FEATURES

POWERCORE BI-LITE LAMINATES
SINTERED SPEED FORMULA II BASE




1 2 3 4 5 6 <u>**7**</u> 8 9 10

RIDING STYLE



■ Backcountry All Mountain
 Park











SPLITBOARD

CHARACTERISTICS SHAPE: DIRECTIONAL SPLITBOARD

CAMBER: CAM-OUT WIDTH: MID-WIDE ALL TERRAIN FLEX: SIDECUT: PROGRESSIVE

SPECIAL FEATURES

HIKE PODS KOROYD/POWERLITE CORE DIAMOND LAMINATES SINTERED SPEED FORMULA HD BASE VOILÈ COMPATIBLE INSERT PATTERN

TIP AND TAIL LOCKS

NEW! FORGED T7075 ALUMINUM HOOKS

1 2 3 4 5 6 **7** 8 9 10

RIDING STYLE



All Mountain Park

CHARACTERISTICS

SPLITBOARD

SQUASH SPLIT Splitboarding Just Got Better!

SHAPE: DIRECTIONAL SWALLOWTAIL

SPLITBOARD

CAMBER: TRÜE WIDTH: MID-WIDE FLEX: ALL TERRAIN SIDECUT: PROGRESSIVE

SPECIAL FEATURES

POWERLITE CORE BI-LITE LAMINATES SINTERED SPEED FORMULA HD BASE VOILÈ COMPATIBLE INSERT PATTERN TIP AND TAIL LOCKS

NEW! FORGED T7075 ALUMINUM HOOKS

FLEX

1 2 3 4 5 6 **7** 8 9 10

RIDING STYLE



■ Backcountry All Mountain Park









152







The Affordable Adventure Machine

SPLITBOARD

CHARACTERISTICS

SHAPE: DIRECTIONAL SPLITBOARD

ROCKER: FLAT-OUT WIDTH: MID-WIDE FLEX: ALL TERRAIN SIDECUT: RADIAL

SPECIAL FEATURES POWER PODS **POWERCORE BI-LITE LAMINATES** PREMIUM EXTRUDED FH BASE VOILÉ COMPATIBLE INSERT PATTERN TIP AND TAIL LOCKS NEW! FORGED T7075 ALUMINUM HOOKS

1 2 3 4 5 <u>6</u> 7 8 9 10

RIDING STYLE



■ Backcountry All Mountain

Park









SUPRATEAM

Power, Precision, And Even More Speed

ALL MOUNTAIN



ALL MOUNTAIN

CHARACTERISTICS SHAPE: DIRECTIONAL CAMBER: TRÜE WIDTH: MID-WIDE ALL-TERRAIN FLEX:

SIDECUT: PROGRESSIVE

SPECIAL FEATURES

POWER PODS **EXCLUSIVE KOROYD CORE** DIAMOND LAMINATES SINTERED SPEED FORMULA II BASE

1 2 3 4 5 6 7 **8** 9 10

RIDING STYLE



■ Backcountry All Mountain

Park

CHARACTERISTICS

SHAPE: DIRECTIONAL TWIN

CAMBER: TRÜE

PROGRESSIVE WIDTH: ALL TERRAIN FLEX: SIDECUT: PROGRESSIVE

SPECIAL FEATURES

POWERLITE CORE REFLEX CORE PROFILE DIAMOND LAMINATES NEW! SINTERED SPEED FORMULA II DA-

MAST BASE

1 2 3 4 5 6 7 **8** 9 10

RIDING STYLE



■ Backcountry

All Mountain

Park







THE OFFICIAL ATV IS HERE!

The brand new SANTOKU snowboard is the ultimate utility knife, prepared for any condition or terrain you throw at it. Built together with snowboarding ATV (All Terrain Vehicle) Elias Elhardt to be the perfect snowboard to turn the entire mountain into a personal playground, with its All-Terrain Twin shape and elongated tip and tail allowing for more float in the pow and longer butters on the groomers.

The combination of good ol'fashion Trüe Camber and the new carbon reinforcement fiber Diamond V-Tips in the tip and tail, provides the pop and response you need for kicking out methods and flying down first decents at record speeds. When you're on the groomers the Dual Degressive Sidecut and Whiplash Core Profile will allow you to carve it up like it's your day job!

SANTOKI SANTOKI

CHARACTERISTICS

SHAPE: ALL-TERRAIN TWIN

CAMBER: TRÜE

WIDTH: PROGRESSIVE FLEX: ALL-TERRAIN SIDECUT: DUAL DEGRESSIVE

SPECIAL FEATURES

POWERLITE CORE WHIPLASH CORE PROFILE DIAMOND V-TIPS SINTERED SPEED FORMULA II BASE BI-LITE LAMINATES

FLEX

1 2 3 4 5 6 <u>**7**</u> 8 9 10

RIDING STYLE



- Backcountry
- All Mountain
- Park









7

天







ALL MOUNTAIN



MOUNTAIN

The Tried & True Natural Terrain Cruiser

ALL MOUNTAIN

CHARACTERISTICS

SHAPE: TAPERED DIRECTIONAL

CAMBER: TRÜE

WIDTH: MID-WIDE AND WIDE FLEX: MOUNTAIN SIDECUT: PROGRESSIVE

SPECIAL FEATURES

POWERLITE CORE
REFLEX CORE PROFILE
TRI-LITE LAMINATES
DIAMOND BAND
SINTERED SPEED FORMULA II DAMAST BASE

FIFX

RIDING STYLE

1 2 3 4 5 6 7 8 **9** 10

100

BackcountryAll Mountain

Park

CHARACTERISTICS

SHAPE: TAPERED DIRECTIONAL

CAMBER: CAM-OUT
WIDTH: MID-WIDE
FLEX: ALL TERRAIN
SIDECUT: PROGRESSIVE

SPECIAL FEATURES

POWERCORE II
BI-LITE LAMINATES

SINTERED SPEED FORMULA HD BASE

FLEX

1 2 3 4 5 6 **7** 8 9 10

RIDING STYLE



BackcountryAll Mountain

■ Park







NITRO GŘIF

LOSE YOURSELF IN THE MOUNTAINS

the Mountain can throw at me whether that be powder fields, steep trees, cliff drops, sidehits, or perfectly manicured groomers, and for me the Mountain Board is the answer I have been looking

ALL MOUNTAIN

MOUN

CHARACTERISTICS

SHAPE: TAPERED DIRECTIONAL

CAMBER: CAM-OUT WIDTH: MID-WIDE FLEX: ALL TERRAIN SIDECUT: PROGRESSIVE

SPECIAL FEATURES

POWERCORE II **BI-LITE LAMINATES**

SINTERED SPEED FORMULA HD BASE

1 2 3 4 5 6 **7** 8 9 10

RIDING STYLE



- Backcountry
- All Mountain
- Park















BUILT FOR TURNING & BURNING

This award winning beauty will allow you to have more fun on pow days and sunny groomer laps than any other board you have ridden before. The Squash snowboard specializes in all sorts of conditions by prioritizing float through neck deep pow and offering a perfect blend of a Progressive Sidecut and Trüe Camber so you can lay into carves like you do it for a living.

This Tapered Swallowtail Shaped powerhouse will allow you to charge with finesse through the choppiest conditions, while the Sintered Speed Formula HD Base will allow you to get out of the flats with ease. If you are looking for a snowboard to have fun on during the deepest of days or the crappiest of days do like most of the Nitro Team does - Squash it!



ALL MOUNTAIN SQUASH



CHARACTERISTICS

SHAPE: TAPERED SWALLOWTAIL

CAMBER: TRÜE WIDTH: MID-WIDE FLEX: ALL TERRAIN SIDECUT: PROGRESSIVE

SPECIAL FEATURES

POWERCORE II **BI-LITE LAMINATES**

SINTERED SPEED FORMULA HD BASE

1 2 3 4 5 6 **7** 8 9 10

RIDING STYLE




■ Backcountry All Mountain














TEAM EXPOSURE RUN TO THE HILLS X LOFOTEN ADVENTURE









Run To The Hills x Lofoten Adventure

ALL MOUNTAIN

CHARACTERISTICS

SHAPE: **DIRECTIONAL TWIN**

CAMBER: TRÜE

STANDARD AND WIDE WIDTH: ALL TERRAIN FLEX: SIDECUT: DUAL DEGRESSIVE

SPECIAL FEATURES

POWERLITE CORE REFLEX CORE PROFILE **BI-LITE LAMINATES** SINTERED SPEED FORMULA HD BASE

1 2 3 4 5 6 **7** 8 9 10

RIDING STYLE



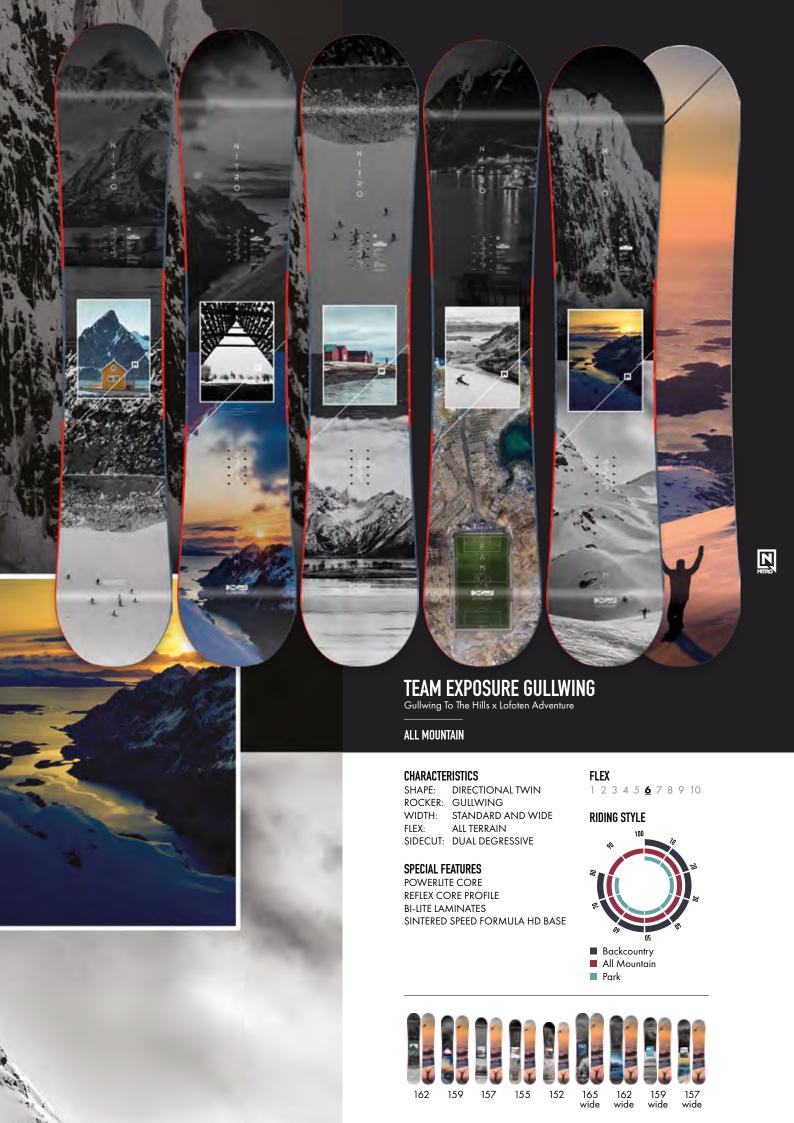
■ Backcountry All Mountain

Park

The Team Exposure has been an iconic snowboard in our line for years with its inspirational imagery, continuous innovation, flex perfection and reliable all-mountain ride. Our TRÜE Camber offers the perfect amount of standard camber for riding with full confidence, while the Reflex Core Profile maintains a playful and yet responsive flex. If you are looking to stay motivated by the way your snowboard rides and by the images below your feet and are the type of rider who likes to rip the entire mountain from the park, halfpipe, to the steepest of lines than choose the versatility of the TEAM Exposure snowboard. Run To The Hills!











CHARACTERISTICS

SHAPE: DIRECTIONAL TWIN

CAMBER: TRÜE

WIDTH: STANDARD AND WIDE FLEX: ALL TERRAIN SIDECUT: DUAL DEGRESSIVE

SPECIAL FEATURES

POWERLITE CORE REFLEX CORE PROFILE BI-LITE LAMINATES SINTERED SPEED FORMULA HD BASE

I FX

1 2 3 4 5 6 **Z** 8 9 10

RIDING STYLE



BackcountryAll Mountain

Park

CHARACTERISTICS

ALL MOUNTAIN

SHAPE: DIRECTIONAL TWIN

ROCKER: GULLWING

TEAM GULLWINGPlayful All-Terrain Domination

WIDTH: STANDARD AND WIDE FLEX: ALL TERRAIN SIDECUT: DUAL DEGRESSIVE

SPECIAL FEATURES

POWERLITE CORE REFLEX CORE PROFILE BI-LITE LAMINATES SINTERED SPEED FORMULA HD BASE

FLE/

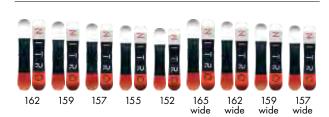
1 2 3 4 5 <u>6</u> 7 8 9 10

RIDING STYLE



■ Backcountry

All Mountain















ALL MOUNTAIN



N N

CHARACTERISTICS

SHAPE: DIRECTIONAL CAMBER: CAM-OUT WIDTH: MID-WIDE ALL TERRAIN FLEX: SIDECUT: RADIAL

SPECIAL FEATURES

POWERCORE **BI-LITE LAMINATES** SINTERED SPEED FORMULA HD BASE

1 2 3 4 5 6 **7** 8 9 10

RIDING STYLE



All Mountain

Park

CHARACTERISTICS

SHAPE: DIRECTIONAL CAMBER: CAM-OUT WIDTH: WIDE MOUNTAIN FLEX: SIDECUT: DUAL DEGRESSIVE

SPECIAL FEATURES

POWER PODS POWERLITE CORE REFLEX CORE PROFILE **BI-LITE LAMINATES** SINTERED SPEED FORMULA HD BASE

1 2 3 4 5 6 **Z** 8 9 10

RIDING STYLE



■ Backcountry

All Mountain


















Shaped For Friendly Progression

NEW! SHAPE: DIRECTIONAL TWIN

ALL MOUNTAIN

CHARACTERISTICS

ROCKER: GULLWING

WIDTH: PROGRESSIVE

PARK

CHARACTERISTICS

ALL MOUNTAIN

SHAPE: DIRECTIONAL CAMBER: CAM-OUT WIDTH: MID-WIDE ALL TERRAIN FLEX: SIDECUT: RADIAL

SPECIAL FEATURES

POWERCORE **BI-LITE LAMINATES** SINTERED SPEED FORMULA HD BASE

1 2 3 4 5 6 **7** 8 9 10

RIDING STYLE



■ Backcountry All Mountain Park

SPECIAL FEATURES

SIDECUT: RADIAL

FLEX:

POWERCORE II **BI-LITE LAMINATES**

PREMIUM EXTRUDED FH BASE

1 2 3 4 <u>5</u> 6 7 8 9 10

RIDING STYLE



■ Backcountry

All Mountain







PRIME OVERLAY

The Classic Do It All Snowboard

ALL MOUNTAIN

CHARACTERISTICS

SHAPE: DIRECTIONAL ROCKER: FLAT-OUT

WIDTH: STANDARD AND WIDE ALL TERRAIN FLEX:

SIDECUT: RADIAL

SPECIAL FEATURES

POWERCORE BI-LITE LAMINATES PREMIUM EXTRUDED FH BASE **RIDING STYLE**

1 2 3 4 <u>5</u> 6 7 8 9 10



■ Backcountry All Mountain

Park

CHARACTERISTICS

ALL MOUNTAIN

N

SHAPE: DIRECTIONAL ROCKER: FLAT-OUT

PRIME SCREEN

The Classic Do It All Snowboard

PRIME

STANDARD AND WIDE WIDTH: ALL TERRAIN FLEX:

SIDECUT: RADIAL

SPECIAL FEATURES

POWERCORE **BI-LITE LAMINATES**

PREMIUM EXTRUDED FH BASE


1 2 3 4 <u>5</u> 6 7 8 9 10

RIDING STYLE



■ Backcountry

■ All Mountain







When the world's most progressive freestyle snowboarders like Marcus Kleveland, Eero Ettala, Torgeir Bergrem, and Sven Thorgren set out to make a park snowboard that will take their progression to new heights, then you know you are going to get a Beast of a board that can handle anything, and go full Beastmode! This Twin Shaped, TRÜE Cambered freestyle mastery offers the support and precision that is needed for world-class features and tricks.

The combination of Railkiller Edges, Diamond Band, and Ballistic Impact Panels create a snowboard that is basically indestructible, while the Sintered Speed Formula II Base keeps you hauling ass all day long! After huge demand we are offering a Mid-Wide 157 version of this board as well, for more float in the pow and for those with a bigger foot. Built for progression, stability, pro-caliber performance, and

durability... To go full Beastmode!

BEAST

CHARACTERISTICS

SHAPE: TWIN CAMBER: TRÜE

WIDTH: STANDARD & MID-WIDE

FLEX: PARK SIDECUT: RADIAL

SPECIAL FEATURES

POWERCORE II
WHIPLASH CORE PROFILE
TRI-LITE LAMINATES
BALLISTIC IMPACT PANELS
DIAMOND BAND
RAILKILLER EDGE
SINTERED SPEED FORMULA II BASE

FLEX

1 2 3 4 5 6 7 **8** 9 10

RIDING STYLE



BackcountryAll Mountain

All MountPark



















STONED PROGRESSION

We are stoked to announce that we are continuing our collaboration with Volcom. We admire the history, passion, and dedication Volcom has for the snowboard communities around the world and through our team riders Marcus Kleveland and Torgeir Bergrem we are proud to have created the BEAST x Volcom Collaboration deck.

After huge demand we are offering a Mid-Wide 157 version of this board as well, for more float in the pow and for those with a bigger foot. Built for progression, stability, pro-caliber performance, and durability... To go full stoned beast mode!

VOLCOM

Collaboration



EAST X OLCOM

CHARACTERISTICS

SHAPE: **TWIN** CAMBER: TRÜE

WIDTH: STANDARD & MID-WIDE

PARK FIFX-SIDECUT: RADIAL

SPECIAL FEATURES

POWERCORE II WHIPLASH CORE PROFILE TRI-LITE LAMINATES **BALLISTIC IMPACT PANELS** DIAMOND BAND RAILKILLER EDGE SINTERED SPEED FORMULA II BASE

1 2 3 4 5 6 7 **8** 9 10

RIDING STYLE



■ Backcountry

All Mountain

Park





mid

wide







/SHtik/ Park Game Strong

PARK

CHARACTERISTICS

PARK

SHAPE: TWIN CAMBER: CAM-OUT

WIDTH: STANDARD AND WIDE

FLEX: PARK SIDECUT: RADIAL

SPECIAL FEATURES

POWERCORE II WHIPLASH CORE PROFILE **BI-LITE LAMINATES** RAILKILLER EDGE SINTERED SPEED FORMULA HD BASE

1 2 3 4 5 <u>6</u> 7 8 9 10

RIDING STYLE



All Mountain Park

CHARACTERISTICS

SHAPE: TWIN CAMBER: CAM-OUT WIDTH: PROGRESSIVE URBAN FLEX:

SIDECUT: DUAL DEGRESSIVE

SPECIAL FEATURES

POWERCORE II WHIPLASH CORE PROFILE **BI-LITE LAMINATES** RAILKILLER EDGE PREMIUM EXTRUDED FH BASE


1 2 3 4 <u>5</u> 6 7 8 9 10

RIDING STYLE



■ Backcountry All Mountain








TRIPPY PARK PERFORMANCE

We are proud to introduce the newest freestyle snowboard to our ever-evolving snowboard line, the Cheap Thrills. Design and engineered to be the most versatile medium flexing park board on the mountain, with its Flat-Out Rocker allowing for a trick-oriented ride, while the Whiplash Core Profile provides the stability and snap needed for sending it from feature to feature. The Railkiller Edges are twice as thick and twice as strong as a standard edge allowing you to go even harder in the park without worrying about your edges, and the Premium Extruded FH Base is durable, fast and easy to maintain.

colorful graphic direction sparked a collaboration with the world-renowned art supplies brand Faber-Castell, which resulted in each board coming with a free set of four high-quality Faber-Castell neon colored marker pens and black and white mini poster with the Cheap Thrills graphic, so you can get trippy and color your own version. We also offer more colorin posters to be downloaded for free from our website www.nitrous.com/CheapThrills. Together with Faber-Castell you can let your imagination run wild in the park or in-between shred sessions let the new thrills begin on a brand new progression friendly park deck!

PLUS POSTER & PENS







DADE

CHEAP THRILLS

CHARACTERISTICS

SHAPE: TWIN ROCKER: FLAT-OUT

WIDTH: STANDARD AND WIDE

FLEX: URBAN SIDECUT: RADIAL

SPECIAL FEATURES

POWERCORE II
WHIPLASH CORE PROFILE
BI-LITE LAMINATES
RAILKILLER EDGE
PREMIUM EXTRUDED FH BASE

FLEX

1 2 3 **4** 5 6 7 8 9 10


RIDING STYLE



- Backcountry
- All Mountain
- Park



WOMEN'S BOARDS













SQUASH SPLIT

Splitboarding Just Got Better!

SPLITBOARD

CHARACTERISTICS

SHAPE: DIRECTIONAL SPLITBOARD

CAMBER: TRÜE
WIDTH: STANDARD
FLEX: ALL TERRAIN
SIDECUT: PROGRESSIVE

SPECIAL FEATURES

POWERLITE CORE
BI-LITE LAMINATES
SINTERED SPEED FORMULA HD BASE
VOILÈ COMPATIBLE INSERT PATTERN
TIP AND TAIL LOCKS
NEW! FORGED T7075 ALUMINUM
HOOKS

FLEX

DIRECTIONAL SWALLOWTAIL 1 2 3 4 5 **6** 7 8 9 10

RIDING STYLE



BackcountryAll Mountain

■ Park

VOLTA

Earn Your Turns With Ease!

SPLITBOARD

CHARACTERISTICS

SHAPE: DIRECTIONAL SPLITBOARD

WOMENS FLEX: ALL TERRAIN
SIDECUT: RADIAL

SPECIAL FEATURES

POWER PODS
POWERCORE
BI-LITE LAMINATES
PREMIUM EXTRUDED FH BASE
VOILÈ COMPATIBLE INSERT PATTERN
TIP AND TAIL LOCKS
NEW! FORGED T7075 ALUMINUM
HOOKS

FLEX

1 2 3 4 <u>5</u> 6 7 8 9 10

RIDING STYLE



BackcountryAll Mountain

Park






162











CHARACTERISTICS

SHAPE: DIRECTIONAL
CAMBER: TRÜE
WIDTH: STANDARD
WOMENS FLEX: MOUNTAIN
SIDECUT: PROGRESSIVE

SPECIAL FEATURES

KOROYD CORE REFLEX CORE PROFILE DIAMOND LAMINATES SINTERED SPEED FORMULA II BASE

FI FX

1 2 3 4 5 6 <u>**7**</u> 8 9 10

RIDING STYLE



BackcountryAll Mountain

Park

CHARACTERISTICS

SHAPE: TAPERED SWALLOWTAIL

CAMBER: TRÜE
WIDTH: MID-WIDE
FLEX: ALL TERRAIN
SIDECUT: PROGRESSIVE

SPECIAL FEATURES

POWERCORE II BI-LITE LAMINATES

SINTERED SPEED FORMULA HD BASE

FLEX

1 2 3 4 5 <u>6</u> 7 8 9 10


RIDING STYLE



■ Backcountry

All Mountain

■ Park







THE DIRECTIONAL PRINCESS REIGNS ON

If you catch yourself day-dreaming about untouched pow turns, groomers, or just getting lost and exploring the mountain then tried and true Nitro women's Drop snowboard was built for you. This versatile directional shaped women's specific snowboard gives you the float you are dreaming of without sacrificing the forgivingness and support you need to progress with our Cam-Out Camber. Carving down open groomers will be your new favorite morning activity with the added edge hold provide by our unique Power Pods, and the Sintered Speed Formula HD base will make sure speed is never an issue. Built for escaping reality and your everyday routine by allowing you to cruise with confidence on and off the marked runs all over the mountain.

DROP



CHARACTERISTICS

SHAPE: DIRECTIONAL CAMBER: CAM-OUT WIDTH: STANDARD FLEX: ALL TERRAIN SIDECUT: RADIAL

SPECIAL FEATURES

POWER PODS POWERCORE BI-LITE LAMINATES SINTERED SPEED FORMULA HD BASE

1 2 3 4 5 <u>6</u> 7 8 9 10

RIDING STYLE



■ Backcountry All Mountain

Park



POWERCURE

WWW.





CHARACTERISTICS

SHAPE: DIRECTIONAL TWIN CAMBER: CAM-OUT WIDTH: STANDARD WOMENS FLEX: ALL TERRAIN SIDECUT: DUAL DEGRESSIVE

SPECIAL FEATURES

POWERLITE CORE REFLEX CORE PROFILE **BI-LITE LAMINATES** SINTERED SPEED FORMULA HD BASE

1 2 3 4 <u>5</u> 6 7 8 9 10

RIDING STYLE



■ Backcountry All Mountain

Park

CHARACTERISTICS

MYSTIQUE

ALL MOUNTAIN

Mystical Hybrid Progression

SHAPE: DIRECTIONAL TWIN ROCKER: GULLWING WIDTH: STANDARD WOMENS FLEX: ALL TERRAIN

Mystique

SIDECUT: RADIAL


SPECIAL FEATURES

POWERCORE II **BI-LITE LAMINATES**

PREMIUM EXTRUDED FH BASE

1 2 3 **4** 5 6 7 8 9 10 **RIDING STYLE** ■ Backcountry

All Mountain









MERCY

The Freestyle Assassin

PARK

ALL MOUNTAIN

ALL MOUNTAIN

CHARACTERISTICS SHAPE: DIRECTIONAL POCKEP: FLATOLIT

ROCKER: FLATOUT WIDTH: STANDARD WOMENS FLEX: ALL TERRAIN

SIDECUT: RADIAL

SPECIAL FEATURES

POWERCORE BI-LITE LAMINATES PREMIUM EXTRUDED FH BASE

I FX

1 2 3 4 5 6 7 8 9 10

RIDING STYLE



BackcountryAll Mountain

Park

CHARACTERISTICS

SHAPE: TWIN
CAMBER: CAM-OUT
WIDTH: STANDARD
WOMEN'S FLEX: URBAN
SIDECUT: DUAL DEGRESSIVE

SPECIAL FEATURES

POWERCORE II
BI-LITE LAMINATES
RAILKILLER EDGE
PREMIUM EXTRUDED FH BASE

ELEX

1 2 3 **4** 5 6 7 8 9 10

RIDING STYLE



■ Backcountry

All MountainPark





YOUTH BOARDS






















SQUASH

FINALLY A FUN YOUTH SHAPE!

ALL MOUNTAIN



FUTURE TEAM

Pro-Caliber Performance For The Future

ALL MOUNTAIN

CHARACTERISTICS

SHAPE: TAPERED SWALLOWTAIL

CAMBER: TRÜE WIDTH: STANDARD ALL TERRAIN FLEX: SIDECUT: PROGRESSIVE

SPECIAL FEATURES

POWERCORE II **BI-LITE LAMINATES** SINTERED SPEED FORMULA HD BASE

1 2 3 4 <u>5</u> 6 7 8 9 10

RIDING STYLE



■ Backcountry All Mountain

Park

CHARACTERISTICS

SHAPE: TWIN CAMBER: CAM-OUT WIDTH: MID-WIDE YOUTH FLEX: ALL TERRAIN SIDECUT: RADIAL

SPECIAL FEATURES

POWERCORE **BI-LITE LAMINATES** PREMIUM EXTRUDED FH BASE

1 2 **3** 4 5 6 7 8 9 10

RIDING STYLE



■ Backcountry All Mountain









CHARACTERISTICS

SHAPE: DIRECTIONAL TWIN CAMBER: CAM-OUT WIDTH: STANDARD YOUTH FLEX: ALL TERRAIN SIDECUT: RADIAL

SPECIAL FEATURES

POWERCORE **BI-LITE LAMINATES** PREMIUM EXTRUDED FH BASE

1 2 **3** 4 **5** 6 7 8 9 10

RIDING STYLE



■ Backcountry All Mountain

Park

CHARACTERISTICS

ALL MOUNTAIN

SHAPE: TWIN ROCKER: FLATOUT

RIPPER YOUTH

The Important First Step

WIDTH: STANDARD AND WIDE

YOUTH FLEX: URBAN SIDECUT: RADIAL

SPECIAL FEATURES

POWERCORE **BI-LITE LAMINATES**

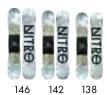
PREMIUM EXTRUDED FH BASE

1 **2** 3 4 5 6 7 8 9 10

RIDING STYLE



All Mountain









CHARACTERISTICS

SHAPE: TWIN ROCKER: FLATOUT WIDTH: STANDARD YOUTH FLEX: SOFTRIDE SIDECUT: RADIAL

SPECIAL FEATURES

POWERCORE **BI-LITE LAMINATES** PREMIUM EXTRUDED FH BASE

<u>1</u> 2 3 4 5 6 7 8 9 10

RIDING STYLE



All Mountain

Park

CHARACTERISTICS

SPIRIT

ALL MOUNTAIN

SHAPE: TWIN ROCKER: FLATOUT WIDTH: STANDARD YOUTH FLEX: SOFTRIDE SIDECUT: RADIAL

Her First Turns Start Here!

SPECIAL FEATURES

POWERCORE **BI-LITE LAMINATES** PREMIUM EXTRUDED FH BASE

1 **2** 3 4 5 6 7 8 9 10

RIDING STYLE




■ All Mountain






BINDINGS SEASON 19/20










BINDING





BINDING TECH SPOTLIGHT



TOE STRAP BY




BINDING

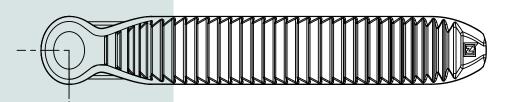


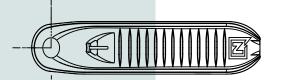
AIR DAMPENING

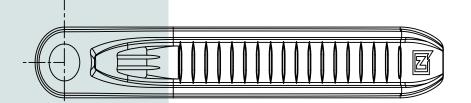
The lightest shock absorbing technology on the planet sucks up hard landings and keeps your heels from getting bruised. This noticeable difference in ride and comfort does not sacrifice any response and control.













REINFORCED RATCHETS AND CONNECTORS

Over-molded stainless steel cables inside of the ratchets and connector straps – no more stretch, no more breaks.





Men´s Bindings

Bindings

Black

Black

BINDING

MACHINE PHANTOM CARVER **PHANTOM** Black Carbon Ultra Black Ultra Black Gunmetal Nitro x Deejo **ZERO** Red Metallic Blue Silt Razzle Ultra Black **CLICKER®** POISON Women's Bindings Black Ultra Black Port Pepper CHARGER MINI CHARGER MICRO CHARGER

Black



MEN'S BINDINGS











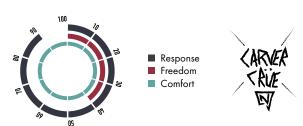
Black Carbon

MACHINE

ENGINEERED PRECISION, ENHANCED PERFORMANCE

CARBON FIBER COMPOSITE AIR 2.0 BASE FRAME
CARBON BEAM HIGHBACK
DUAL AIR DAMPENING
3° CANTED FOOTBED
DUAL DENSITY FOOTBED
2×4 MINI DISC WITH ANGLE LOCK FEATURE
BOARD SAVER TECHNOLOGY
PREMIUM HOLD® ANKLE STRAPS
ÜBERGRIP TOE STRAP by Vibram®
CABLE REINFORCED CONNECTORS AND RATCHETS
FORGED ALUMINUM SPEEDWHEEL BUCKLES
EASY ENTRY BUCKLES AND RATCHETS

Medium: 7.0-10.5 US / 25.0-28.5 MP / 38.5 - 43.5 EU Large: 11.0-14.0 US / 29.0-32.0 MP / 44 - 48 EUU









Ultra Black

 ${\sf Gunmetal}$

PHANTOM CARVER

BUILT FOR TURNING, DESIGNED FOR CARVING

GLASS FIBER REINFORCED AIR 2.0 BASE FRAME
X-BEAM CARBON HIGHBACK
DUAL AIR DAMPENING
3° CANTED FOOTBED
4mm HEEL RISE
2×4 MINI DISC WITH ANGLE LOCK
BOARD SAVER TECHNOLOGY
PREMIUM LOCKED DOWN ANKLE STRAP
ÜBERGRIP TOE STRAP by Vibram©
CABLE REINFORCED CONNECTORS AND RATCHETS
FORGED ALUMINUM SPEEDWHEEL BUCKLES
EASY ENTRY BUCKLES AND RATCHETS

Medium: 7.0-10.5 US / 25.0-28.5 MP / 38.5 - 43.5 EU Large: 11.0-14.0 US / 29.0-32.0 MP / 44 - 48 EU









Ultra Black

Nitro x Deejo



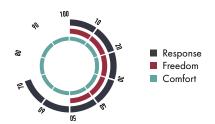
Candy Apple

PHANTOM

THE LEGENDARY CUSTOMIZATION BINDING

GLASS FIBER REINFORCED AIR 2.0 BASE FRAME
X-BEAM HIGHBACK
DUAL AIR DAMPENING
3° CANTED FOOTBED
DUAL DENSITY FOOTBED
2×4 MINI DISC WITH ANGLE LOCK
BOARD SAVER TECHNOLOGY
PREMIUM COMFORT ANKLE STRAPS WITH FLEX WINDOW
ÜBERGRIP TOE STRAP by Vibram
CABLE REINFORCED CONNECTORS AND RATCHETS
FORGED ALUMINUM SPEEDWHEEL BUCKLES
EASY ENTRY BUCKLES AND RATCHETS

Medium: 7.0-10.5 US / 25.0-28.5 MP / 38.5 - 43.5 EU Large: 11.0-14.0 US / 29.0-32.0 MP / 44 - 48 EU









Chroma

Icon

TEAM PRO

DESIGNED AND TESTED BY THE BEST

STEALTH AIR BASE FRAME
PRO HIGHBACK
AIR DAMPENING
3° CANTED FOOTBED
2×4 MINI DISC WITH ANGLE LOCK FEATURE
BOARD SAVER TECHNOLOGY
PREMIUM LOCKED DOWN ANKLE STRAP
ÜBERGRIP TOE STRAP by Vibram
CABLE REINFORCED CONNECTORS AND RATCHETS
FORGED ALUMINUM SPEEDWHEEL BUCKLES
EASY ENTRY BUCKLES AND RATCHETS

Medium: 7.0-10.5 US / 25.0-28.5 MP / 38.5 - 43.5 EU Large: 11.0-14.0 US / 29.0-32.0 MP / 44 - 48 EU









Speedway

dway Ultra Black





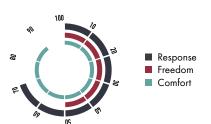
Red Metallic Blue

TEAM

THE TEAM FAVORITE BUILT TOUGH

STEALTH AIR BASE FRAME
ASYM JET HIGHBACK
AIR DAMPENING
3° CANTED FOOTBED
2×4 MINI DISC WITH ANGLE LOCK FEATURE
BOARD SAVER TECHNOLOGY
PREMIUM COMFORT ANKLE STRAPS
ÜBERGRIP TOE STRAP by Vibram
CABLE REINFORCED CONNECTORS
FORGED ALUMINUM SPEEDWHEEL BUCKLES
EASY ENTRY BUCKLES AND RATCHETS

Medium: 7.0-10.5 US / 25.0-28.5 MP / 38.5 - 43.5 EU large: 11.0-14.0 US / 29.0-32.0 MP / 44 - 48 EU







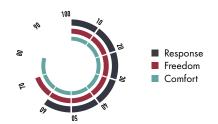
Ultra Black Zero Worries II

ZERO

THE UNDENIABLE PARK CHAMPION

STEALTH OPEN AIR BASE FRAME
ASYM ZERO HIGHBACK
AIR DAMPENING
3° CANTED FOOTBED
2×4 MINI DISC WITH ANGLE LOCK FEATURE
BOARD SAVER TECHNOLOGY
PREMIUM COMFORT ANKLE STRAPS
B.E.S.T. CONVERTIBLE TOE STRAP
CABLE REINFORCED CONNECTOR
ALUMINUM SPEEDWHEEL BUCKLES
EASY ENTRY BUCKLES AND RATCHETS

Medium: 7.0-10.5 US / 25.0-28.5 MP / 38.5 - 43.5 EU Large: 11.0-14.0 US / 29.0-32.0 MP / 44 - 48 EU









Saphire

Olive

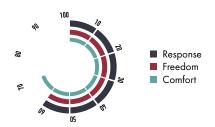
Blood Blood

RAMBLER

ALL-TERRAIN COMFORT

TRANSMISSION BASE FRAME ERGO HIGHBACK EVA DAMPENING 3° CANTED FOOTBED
2x4 MINI DISC WITH ANGLE LOCK FEATURE **BOARD SAVER TECHNOLOGY** PERFECT FIT ANKLE STRAP B.E.S.T. CONVERTIBLE TOE STRAP CABLE REINFORCED CONNECTOR ALUMINUM SPEEDWHEEL BUCKLES EASY ENTRY BUCKLES AND RATCHETS

Medium: 7.0-10.5 US / 25.0-28.5 MP / 38.5 - 43.5 EU Large: 11.0-14.0 US / 29.0-32.0 MP / 44 - 48 EU









Salt

Pepper

STAXX

THE ALL-MOUNTAIN WORKHORSE

A-FRAME BASE
HAMMER HIGHBACK
EVA DAMPENING
BOARD SAVER TECHNOLOGY
PERFECT FIT ANKLE STRAP
B.E.S.T. CONVERTIBLE TOE STRAP
ALUMINUM SPEEDWHEEL BUCKLES
EASY ENTRY BUCKLES AND RATCHETS

Medium: 7.0-10.5 US / 25.0-28.5 MP / 38.5 - 43.5 EU large: 11.0-14.0 US / 29.0-32.0 MP / 44 - 48 EU







THE PERFECT MATCH

SELECT CLICKER® TLS BOOT



CLICKER®

BACK FOR GOOD

LIGHTWEIGHT AND DURABLE ALUMINUM CHASSIS EASY IN AND OUT DUAL DENSITY EVA PADDING 2° CANTING 4×4 DISC

One size: 23.0-33.0 MP

WOMEN'S BINDINGS













Ultra Black

Port

POISON

SUPERIOR COMFORT

STEALTH AIR WOMEN'S BASE FRAME
CATALYST HIGHBACK
DUAL AIR DAMPENING
3° CANTED FOOTBED
2×4 MINI DISC WITH ANGLE LOCK FEATURE
BOARD SAVER TECHNOLOGY
CABLE REINFORCED CONNECTORS AND RATCHETS
PREMIUM HOLD ANKLE STRAP
ÜBERGRIP TOE STRAP by Vibram©
FORGED ALUMINUM SPEEDWHEEL BUCKLES
EASY ENTRY BUCKLE AND RATCHETS
FLEX & FIT WOMEN'S

S/M (one size): $\,$ 5.5 -10.5 US $\,$ / $\,$ 23.0 - 28.0 MP $\,$ / $\,$ 36.0 - 43.0 EU









Cactus

Ultra Black



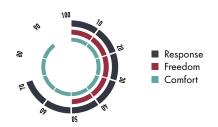
Stone

IVY

A SUPREME WOMEN SPECIFIC FIT

STEALTH AIR WOMEN'S BASE FRAME
ASYM WOMEN'S HIGHBACK
AIR DAMPENING
3° CANTED FOOTBED
2×4 MINI DISC WITH ANGLE LOCK FEATURE
BOARD SAVER TECHNOLOGY
CABLE REINFORCED CONNECTORS
PREMIUM COMFORT ANKLE STRAP WITH FLEX WINDOW
ÜBERGRIP TOE STRAP by Vibram
ALUMINUM SPEEDWHEEL BUCKLES
EASY ENTRY BUCKLE AND RATCHETS
FLEX & FIT WOMEN'S

S/M (one size): $\,$ 5.5 -10.5 US $\,/\,$ 23.0 - 28.0 MP $\,/\,$ 36.0 – 43.0 EU









Ultra Violet

Ultra Black



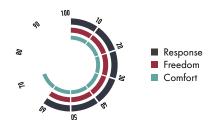
Pearl

COSMIC

SPACE AGED FIT & COMFORT

WOMEN'S TRANSMISSION BASE FRAME ASYM WOMEN'S HIGHBACK EVA DAMPENING PREMIUM COMFORT ANKLE STRAP B.E.S.T. CONVERTIBLE TOE STRAP ALUMINUM SPEEDWHEEL BUCKLES EASY ENTRY BUCKLES AND RATCHETS

S/M (one size): $\,$ 5.5 -10.5 US $\,/\,$ 23.0 - 28.0 MP $\,/\,$ 36.0 – 43.0 EU









White Gold

Black Bronze

RYTHM

FIND YOUR RYTHM ALL OVER THE MOUNTAIN

A-FRAME WOMEN'S BASE TYPE S HIGHBACK FOR WOMEN'S EVA DAMPENING BOARD SAVER TECHNOLOGY PERFECT FIT ANKLE STRAP B.E.S.T. CONVERTIBLE TOE STRAP ALUMINUM SPEEDWHEEL BUCKLES EASY ENTRY BUCKLES AND RATCHETS

Small: 3.5 - 7.0 US / 21.0 - 24.5 MP / 33.5 - 38.0 EU Medium: 7.5 - 11.0 US / 25.0 - 28.5 MP / 38.5 - 43.5 EU







Black


CHARGER

FUEL YOUR PROGRESSION

A-FRAME BASE
TALON HIGHBACK
EVA DAMPENING
PERFECT FIT ANKLE STRAP
B.E.S.T. CONVERTIBLE TOE STRAP
SPEEDWHEEL BUCKLES
EASY ENTRY RATCHET STRAPS

Medium: 7.0-10.5 US / 25.0-28.5 MP / 38.5 - 43.5 EU







 ${\sf Black}$


CHARGER MINI

FINALLY A BINDING THAT FITS!

A-FRAME YOUTH BASE
ADJUSTABLE BASECOVER
RIPPER HIGHBACK
EVA DAMPENING
PERFECT FIT ANKLE STRAP
B.E.S.T. CONVERTIBLE TOE STRAP
SPEEDWHEEL BUCKLES
EASY ENTRY BUCKLES AND RATCHETS
FLEX & FIT YOUTH

Youth: 3.0 - 6.5 US / 21.0 - 24.5 MP / 33.5 - 38.0 EU







Black

CHARGER MICRO


USER-FRIENDLY PROGRESSION

QUICK-FIT BASE FRAME
DIY HIGHBACK
TOOL LESS CUSTOMIZATION
SMOOTH FLEX CORNER LIFT-OFF
PERFECT FIT ANKLE STRAP WITH FLEX WINDOW
SPEEDWHEEL BUCKLES
EASY ENTRY BUCKLES AND RATCHETS
FLEX & FIT KIDS


Kids: 12.0-3.5 US / 18.0-22.0 MP / 38.5 - 43.5 EU



BOOTS SEASON 19/20










BOOTS TECH SPOTLIGHT






INTERNAL ANKLE SUPPORT

An anatomically shaped molded plate distributes lace pressure over the instep/ankle area: More comfort and a better, more precise fit.



TLS 5 TWIN LACING SYSTEM

Nitro leading the pack with the TLS 5lacing system: Easy lace engagement and release, combined with the low abrasion of our Dyneema® laces are the key factors of this highly reliable zonal lacing system. At the same time, the TLS 5 features compact size and low weight while maintaining the reliability proven by tens of thousands of days on the mountain. Even though rarely needed, servicing and replacement of all parts including the lace is easier than with any other system on the market. Even using a standard lace if you're in a pinch is an option only available on Nitro's TLS boots. Easy-entry handle storage pockets as well as our Bail Out system for an easier entry and exit round off the most developed dual lacing system on the market.







MOLDED TOE CAP
Precision-molded to fit our last perfectly,
our molded toe cap provides more toe
space and protection from toe straps worn
over the tip.

BOOTS TECH SPOTLIGHT



BOA

NEW BOA® DUAL ZONE FIT SYSTEM

The dual top and bottom zonal Boa® Fit System offers zonal adjustments for the bottom section via the Boa® dial on the side of the boot, and the top section from the Boa® dial on the tongue of the boot. This zonal fit solution allows for a connected, fast, customized and durable fit, without sacrificing a tailored foothold. The system quickly loosens by pulling or tightens with pushing and turning the Boa® dials. Boa® is a registered trademark of Boa Technology Inc.









THERM-IC

THERM-IC® HEATED LINER

Say good-bye to cold feet! THERM-IC® is the premier brand for innovative heating solutions and selected Nitro liners are equipped with the THERM-IC® boot warming technology. Just add a genuine THERM-IC® powerpack (C-Pack, sold separately), plug in and enjoy warm feet all day long.



VIBRAM® OUTSOLE powered by Vibram® ARCTIC GRIP™ TECHNOLOGY

The Vibram® Arctic Grip™ technology compliments the outstanding performance of Vibram® Icetrek™ compound and extends it to wet ice surfaces. Vibram® Arctic Grip™ is made from a unique polymer blend, coupled with an advanced filler system and a new processing technique. The result is the most advanced cold weather gripping system ever created by Vibram.

BOOTS

Men's Boots



Women's Boots











Black White



Navy Blue / Grey / Yellow


Navy Blue / Grey / Yellow

N



Black / Standard Lacing

MEN'S BOOTS











Charcoal / Black

CAPITAL TLS

UPGRADED FOR MORE ADVENTURE

VIBRAM® OUTSOLE made of ICETREKTM AND ARCTIC GRIP VIBRAM® COMPOUNDS with D30® SHOCK ABSORPTION.

EVA MIDSOLE WITH NEW CRAMPON PROTECTION ZONES
AIR DAMPENING / NEW HIKE 'N' RIDE CONSTRUCTION

NEW ADJUSTABLE FORWARD LEAN / NEW AUTO-POWER

STRAP / NEW ARMORED SPINE / THERMINATOR SHIELD

FLEX LINK DESIGN / TLS 5 TWIN LACING SYSTEM

MOLDED TLS LACE HANDLES / BAIL OUT SYSTEM

INTERNAL ANKLE SUPPORT / POWER TONGUE STIFFENER

MOLDED TOE CAP / CLOUD 10 LINER

THERM-IC® HEATING / ILS LINER LACING

RE/LACE LINER LOCKER / ORTHOLITE® TRIPLE DENSITY FOOTBED









Stone / Black

EL MEJOR TLS

FUNCTIONAL COMFORT IN EVERY STITCH

VIBRAM® OUTSOLE made of VIBRAM® ICETREKTM COMPOUND with D3O® SHOCK ABSORPTION / EVA MIDSOLE AIR DAMPENING / THERMINATOR SHIELD FLEX LINK DESIGN / NEW AUTO-POWER STRAP TLS 5 TWIN LACING SYSTEM / MOLDED TLS LACE HANDLES BAIL OUT SYSTEM / INTERNAL ANKLE SUPPORT CLOUD 10 LINER / ILS LINER LACING RE/LACE LINER LOCKER / ORTHOLITE® TRIPLE DENSITY FOOTBED











Black / Standard Lacing

SELECT / SELECT TLS

100% PRO-CALIBER RESPONSE & PERFORMANCE

VIBRAM® OUTSOLE made of VIBRAM® ICETREK™ COMPOUND with D3O® SHOCK ABSORPTION
EVA MIDSOLE / AIR DAMPENING
THERMINATOR SHIELD / ARMORED SHELL
FLEX LINK DESIGN / NEW AUTO-POWER STRAP
TLS 5 TWIN LACING SYSTEM / MOLDED TLS LACE HANDLES
BAIL OUT SYSTEM / INTERNAL ANKLE SUPPORT
POWER TONGUE STIFFENER / CLOUD 9 LINER
ILS LINER LACING / RE/LACE LINER LOCKER
ORTHOLITE® TRIPLE DENSITY FOOTBED







Black

SELECT CLICKER® TLS

FIRST TRACKS GUARANTEED

CLICKER® SOLE / THERMINATOR SHIELD ARMORED SHELL / FLEX LINK DESIGN

NEW AUTO-POWER STRAP / SHELL POWER STRAP
TLS 5 TWIN LACING SYSTEM / MOLDED TLS LACE HANDLES
BAIL OUT SYSTEM / INTERNAL ANKLE SUPPORT
POWER TONGUE STIFFENER / CLOUD 9 LINER
ILS LINER LACING / RE/LACE LINER LOCKER
ORTHOLITE® TRIPLE DENSITY FOOTBED

US MEN'S: 7 - 14, MONDOPOINT: 25.0 - 32.0 EU: 38 2/3 - 48, UK MEN'S: 6 - 13

THE PERFECT MATCH

SELECT CLICKER® TLS BOOT

















Two Tone Green

Charcoal



Black / Standard Lacing

TEAM / TEAM TLS

TEAM TESTED, TEAM APPROVED, TEAM FAVORITE

VIBRAM® OUTSOLE made of VIBRAM® ICETREK™ COMPOUND EVA MIDSOLE / AIR DAMPENING
THERMINATOR SHIELD / ARMORED SPINE
FLEX LINK DESIGN / TLS 5 TWIN LACING SYSTEM
MOLDED TLS LACE HANDLES / BAIL OUT SYSTEM
D30® ENHANCED CLOUD 9 LINER / ILS LINER LACING
RE/LACE LINER LOCKER / ORTHOLITE® DUAL DENSITY FOOTBED











Nitro x L1 Premium Goods



Two Tone Brown

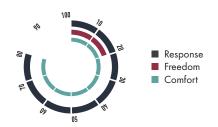


Black / Red / Standard Lacing

VENTURE PRO / VENTURE PRO TLS

BUILT FOR THE LONG DAYS

VIBRAM® OUTSOLE made of ICETREK™ VIBRAM® COMPOUND EVA MIDSOLE / FLEX LINK DESIGN
TLS 5 TWIN LACING SYSTEM / MOLDED TLS LACE HANDLES
BAIL OUT SYSTEM / CLOUD 6 LINER
ILS LINER LACING / RE/LACE LINER LOCKER
ORTHOLITE® DUAL DENSITY FOOTBED









Black

Black / Charcoal

Charcoal



 $\mathsf{Sand} \, / \, \mathsf{Brown}$

VENTURE TLS

TURNING & BURNING COMFORT

RUBBER OUTSOLE / EVA MIDSOLE FLEX LINK DESIGN / TLS 5 TWIN LACING SYSTEM MOLDED TLS LACE HANDLES / BAIL OUT SYSTEM CLOUD 6 LINER / ILS LINER LACING RE/LACE LINER LOCKER / SOLO ORTHOLITE® FOOTBED









Black

 $\mathsf{Charcoal} \, / \, \mathsf{Sand}$

CLUB BOA® NEW

CONVENIENT SUPPORT & POWER

EVA OUTSOLE / RUBBER IMPACT PANELS
FLEX LINK DESIGN / BOA® FIT SYSTEM (DUAL ZONE)
MOLDED SPINE PROTECTION / CLOUD 5 LINER
ILS LINER LACING / RE/LACE LINER LOCKER
SOLO ORTHOLITE® FOOTBED









Black

CLUB HYBRID BOA® NEW



A CUSTOMIZABLE USER-FRIENDLY FIT

EVA OUTSOLE / RUBBER IMPACT PANELS FLEX LINK DESIGN / BOA® FIT SYSTEM (HYBRID) MOLDED SPINE PROTECTION / CLOUD 5 LINER ILS LINER LACING / RE/LACE LINER LOCKER SOLO ORTHOLITE® FOOTBED















h

Chocolate

Black



Charcoal

ANTHEM TLS

ALL-MOUNTAIN, ALL-DAY FIT

EVA OUTSOLE / RUBBER IMPACT PANELS
TLS 5 TWIN LACING SYSTEM / MOLDED TLS LACE HANDLES
BAIL OUT SYSTEM / CLOUD 4 LINER
ILS LINER LACING / RE/LACE LINER LOCKER
ANATOMICAL FOOTBED













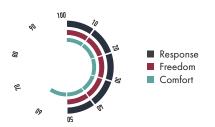


Sand / Black

THUNDER TLS

POSSIBLY THE LIGHTEST FREESTYLE BOOTS AROUND

EVA OUTSOLE / RUBBER IMPACT PANELS
TLS 5 TWIN LACING SYSTEM / MOLDED TLS LACE HANDLES
BAIL OUT SYSTEM / CLOUD 3 LINER
DLS LINER LACING / RE/LACE LINER LOCKER
ANATOMICAL FOOTBED













Navy Blue / Brown / White

SENTINEL TLS

DEDICATED PERFORMANCE

RUBBER OUTSOLE / TLS 5 TWIN LACING SYSTEM MOLDED TLS LACE HANDLES / BAIL OUT SYSTEM CLOUD 2 LINER / INTERLOCK CLOUD LINER DLS LINER LACING / RE/LACE LINER LOCKER ANATOMICAL FOOTBED











Charcoal



Charcoal / Standard Lacing

VAGABOND / VAGABOND TLS

TOTAL COMFORT PEACE OF MIND

NEW RUBBER OUTSOLE / TLS TWIN LACING SYSTEM MOLDED TLS LACE HANDLES / BAIL OUT SYSTEM CLOUD 1 LINER / INTERLOCK CLOUD LINER DLS LINER LACING / EVA FOOTBED

US MEN'S: 7 - 14, MONDOPOINT: 25,0 - 32.0 EU: 38 2/3 - 48, UK MEN'S: 6 - 13



WOMEN'S BOOTS











Bone / Black

BIANCA TLS NEW

THE GODDESS OF SNOWBOARD BOOTS

VIBRAM® OUTSOLE made of VIBRAM® ICETREK™ COMPOUND and VIBRAM® ARCTIC GRIP TECHNOLOGY with D3O® SHOCK

EVA MIDSOLE / AIR DAMPENING

NEW AUTO-POWER STRAP / THERMINATOR SHIELD FLEX LINK DESIGN / TLS 5 TWIN LACING SYSTEM MOLDED TLS LACE HANDLES / BAIL OUT SYSTEM INTERNAL ANKLE SUPPORT / WOMEN'S CLOUD 10 LINER
THERM-IC® HEATING / ILS LINER LACING
RE/LACE LINER LOCKER / ORTHOLITE® TRIPLE DENSITY WOMEN'S FOOTBED





Sand / White

LAVA CLICKER® TLS

THE FASTEST WAY TO FREEDOM

CLICKER® SOLE / THERMINATOR SHIELD ARMORED SHELL / FLEX LINK DESIGN

NEW AUTO-POWER STRAP / TLS 5 TWIN LACING SYSTEM
MOLDED TLS LACE HANDLES / BAIL OUT SYSTEM
INTERNAL ANKLE SUPPORT / POWER TONGUE STIFFENER
WOMEN'S CLOUD 9 LINER / ILS LINER LACING
RE/LACE LINER LOCKER / ORTHOLITE® TRIPLE DENSITY WOMEN'S
FOOTBED











Black

FAINT TLS

SUPREME FIT & PERFORMANCE

VIBRAM® OUTSOLE made of VIBRAM® ICETREK™ COMPOUND with D3O® SHOCK ABSORPTION
EVA MIDSOLE / AIR DAMPENING
THERMINATOR SHIELD / FLEX LINK DESIGN
TLS 5 TWIN LACING SYSTEM / MOLDED TLS LACE HANDLES
BAIL OUT SYSTEM / D3O® ENHANCED WOMEN'S CLOUD 9 LINER
ILS LINER LACING / RE/LACE LINER LOCKER
ORTHOLITE® DUAL DENSITY WOMEN'S FOOTBED











Steel Blue / Charcoal

Sand / Blood



USER-FRIENDLY COMFORT & FIT

EVA OUTSOLE / RUBBER IMPACT PANELS
FLEX LINK DESIGN / BOA® FIT SYSTEM (DUAL ZONE)
WOMEN'S CLOUD 5 LINER / ILS LINER LACING
RE/LACE LINER LOCKER / ORTHOLITE® SOLO WOMEN'S FOOTBED













Black / Rose

Bone

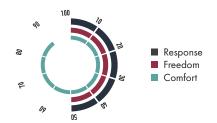


Grey / Steel Blue

CROWN TLS

ROYALLY COMFORTABLE

RUBBER OUTSOLE / EVA MIDSOLE
FLEX LINK DESIGN / TLS 5 TWIN LACING SYSTEM
MOLDED TLS LACE HANDLES / BAIL OUT SYSTEM
WOMEN'S CLOUD 6 LINER / ILS LINER LACING
RE/LACE LINER LOCKER / ORTHOLITE® SOLO WOMEN'S FOOTBED









Black

Navy Blue

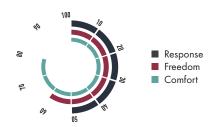


Purple

MONARCH TLS

CLASS ACT ALL-MOUNTAIN PERFORMANCE

RUBBER / EVA OUTSOLE / TLS 5 TWIN LACING SYSTEM MOLDED TLS LACE HANDLES / BAIL OUT SYSTEM WOMEN'S CLOUD 3 LINER / DLS LINER LACING RE/LACE LINER LOCKER / WOMEN'S ANATOMICAL FOOTBED









Black

Steel Blue / Black

CUDA TLS

DEDICATED TO ALL DAY COMFORT

RUBBER OUTSOLE / TLS TWIN LACING SYSTEM
MOLDED TLS LACE HANDLES / BAIL OUT SYSTEM
WOMEN'S CLOUD 2 LINER / INTERLOCK CLOUD LINER
DLS LINER LACING / RE/LACE LINER LOCKER
WOMEN'S ANATOMICAL FOOTBED









`





Rose

Black / Standard Lacing

FLORA / FLORA TLS

THE MOUNTAIN IS YOUR PLAYGROUND

NEW RUBBER OUTSOLE / TLS TWIN LACING SYSTEM BAIL OUT SYSTEM / WOMEN'S CLOUD 1 LINER INTERLOCK CLOUD LINER / DLS LINER LACING WOMEN'S EVA FOOTBED











Navy Blue / Grey / Yellow

DROID BOA $^{\mbox{\tiny R}}$ / Droid QLS

QUICK & EASY BOA® COMFORT / NEXT STEP UP

EVA OUTSOLE / REMOVABLE LIGHT LINER

NEW BOA® FIT SYSTEM / QLS LACING SYSTEM (DROID QLS)

MOLDED TLS LACE HANDLES (DROID QLS)

POWER STRAP (DROID QLS) / INTERLOCK CLOUD LINER

EVA FOOTBED

US KID'S 12 – 2.5, MONDOPOINT 17.5 - 20.5 EU KID'S 28 2/3 – 32 2/3, UK KID'S 11 – 1.5 US MEN'S 3 – 6.5, MONDOPOINT 21.0 - 24.5 EU MEN'S 33 1/3 - 38, UK MEN'S 2 – 5.5





TECH SEASON 19/20



CAMBER LINES

In today's world there are so many different names, classifications, and marketing schemes out there that are used to hype up the camber design, most of them don't even function in a way that will help people become better snowboarders. We have decided to cut the crap and keep snowboarding simple by simplifying our camber names and technologies to only those that work, and that are approved by our regional and global team riders, and friends. That is why we have chosen to offer the four camber profiles that really work, and we are not overcomplicating things by micro-slicing and renaming them – Even though all of our camber profiles are adjusted to match the type of person or terrain the boards are designed for, but TRUE camber is camber, Gullwing is Gullwing, Flat-Out is Flat-Out, and Cam-Out is Cam-Out. Real camber technology that works and does not need a marketing scheme to prove it.



TRÜE CAMBER

TRÜE CAMBER is good old standard camber, which provides the stability, and pop many shreds can 't live without. The amount of snap and support you get from a cambered board is unrivalled by any other camber design. Our TRÜE CAMBER varies between board models because each board is specifically designed for a certain terrain or type of riding, for example the TRÜE CAMBER in our Pantera has a larger height for maximum response, while the TRÜE CAMBER in our freestyle boards are lower to provide you with a more freestyle friendly flex, without losing the support and trust you need for stomping landings. Camber is Camber there is no point in over complicating it!



CAM-OUT CAMBER

Our CAM-OUT Camber is basically a TRÜE Camber with early and smooth transitions into tip and tail. The result is a fun and responsive board that turns on the spot and is forgiving, even after that 713.5° landing!



FLAT-OUT ROCKER

Our FLAT-OUT ROCKER is a hybrid flat camber profile where the nose and tail lift off before the traditional contact points, providing effortless turns, and catch-free maneuvers. The lifted nose and tail provide excellent float, pressability, and forgiveness in any terrain. The ultimate hybrid between Zero Camber and Reverse Camber to allow you to have the most playful yet stabile ride for easy progression and all-mountain domination. The profile of choice for park, freestyle, and urban riders worldwide.



GULLWING ROCKER

A hybrid camber/rocker profile in a league of its own, GULLWING ROCKER offers the best of both worlds for the all-mountain destroyer. The positive camber under each foot supplies riders with the response they know and love while the reverse camber profile in the center allows you to experience unparalleled float in the powder, as well as pressability in the park. This do-it-all design allows you to have a quiver of one and ride the whole mountain like a terrain park.

CORE PROFILES



REFLEX CORE PROFILE: ENHANCED PROFILE CONTROL

A thinner core profile between your feet improves handling and increases torsional flex, allowing you to steer your board through a turn with ease.



WHIPLASH CORE PROFILE: MAXIMUM OLLIE POWER

This profile features reduced thickness between the inserts with added meat outside your feet for maximum ollie power, while maintaining a perfect press flex.

FLEX PROFILES

The third component in a board's performance is flex. Softer boards are easier turning, stiffer ones better for higher speeds. But it's the combination with camber and sidecut that makes a board magic – or trash. And don't be fooled: Hand flexing a board in the shop may give you a first hint, but it takes a lot of experience to make a correct judgement of a board's performance by flexing it in the shop. You can trust us to design each board flex to be the right fit for that particular board's shape, camber and purpose



URBAN: SMOOTH AND LOOSE

These ultra-flexible boards can be tweaked any way you like, from rails to butter tricks, and they won't wash out on you.



ALL TERRAIN: ALL MOUNTAIN POP

Our most versatile flex pattern, combining Nitro's signature pop with smooth response, allowing you to tear up the entire mountain



PARK: TUNED FOR PROGRESSION

Specifically tuned for park riding, this flex pattern is forgiving yet responsive; allowing you to take your riding to the next level on jumps and rails.



MOUNTAIN: SPEED AND POWER

With maximum response and drive for fast, all-mountain riding, this snappy flex pattern creates powerful boards for powerful riders.

SIDECUTS

Sidecuts are as important to a board's performance as flex and camber/rocker lines. A sidecut defines how a board turns, carves and holds an edge. But, it's the combination of all the features that make a board work well for it's designed purpose. We at Nitro have pioneered most of today's common sidecut geometries and have access to over 25 years of experience of fine-tuning each individual board model. Therefore, we have also simplified the tech jungle for you. You can get a first taste of what the shapes will feel like, but you can leave it up to our engineers to make each board just right for you!



PROGRESSIVE SIDECUT

A larger radius in the front, blended into a tighter one towards the tail: The progressive sidecut makes accelerating out of turns a breeze, while maintaining a catch-free nose area.



RADIAL SIDECUT

The simplest and most common of all sidecuts: One single radius makes this sidecut extremely versatile and predictable.



DUAL DEGRESSIVE SIDECUT

This sidecut blends a smaller radius in the center with two larger ones in the tip and tail, making it loose and playful. The most forgiving of our sidecuts.



JUM ENTE

BASE MATERIALS

PREMIUM EXTRUDED FH BASE: EASY AND VERSATILE

Durability, speed and low maintenance all in one ultra-clear base material - our FH Base takes the abuse of rail and urban riding like no other.



BOARD TECH

SEASON 19/20

SINTERED SPEED FORMULA II: FASTEST AND DURABLE

Rocket science put to work! A nanotech wax formula deeply infused into our sintered base material makes the base surface lightning fast in all snow conditions. Highly tuned yet extremely durable, SPEED FORMULA II Base technology is exclusively featured on Nitro high-end boards.



SINTERED SPEED FORMULA BASE: HIGH DENSITY - HIGH DURABILITY

Utilizing a new base material compound, we have been able to achieve higher abrasion resistance, increased wax absorption and higher on-snow speeds.



Made from the same compound as our regular SPEED FORMULA II Base, the DAMAST version fuses together two died color version for a look as sharp as your Damast steel dagger. Each board is unique, and no two bases are exactly identical

CORES

POWERCORE: PERFORMANCE DRIVEN

POWERGURE

KOROYD™ CORE



Our Powercore uses tip-to-tail poplar wood, providing lightweight strength and the perfect blend of flex, response and feel.

The latest in core technology, utilizing co-extruded miniature tubes, vertically aligned and welded, with unique energy absorption properties, Koroyd™ is approximately 70% lighter than standard balsa wood, with no loss in strength or flex. This engineered core is utilized in the tip and tail areas of the HIGHLANDER, DOPPLEGÄNGER and VICTORIA models for reduced swing mass and overall weight.

POWER CORE II:

ENHANCED PERFORMANCE AND EXTRA STRENGTH

POWERCORE II

The Powercore II is a tip-to-tail poplar wood core with additional beech wood stringers for unrivalled strength, smooth response and insane snap.

3D BALSA CORE

Our end-grain balsa core is precision machined to a 3D shape, matching the contoured top surface of the Slash board. The result is a lightweight board which is sleek looking and reinforced in the important edge and insert areas. The same core material is also used for our lightweight version of the Doppleganger split board.

POWERLITE CORE:

LIGHTWEIGHT PERFORMANCE AND POP

DOWED! ITECHRE

The highest grade of ultra-lightweight poplar wood in our Powerlite core makes for the perfect ride with lots of pop and unmatched strength at a minimum weight.



BI-LITE LAMINATES: FORGIVING AND STRONG

Our rider-trusted Bi-Lite Laminates are engineered for unrivalled strength, powerful style and refined board-feel.



DIAMOND LAMINATES: ULTRALIGHT AND POWERFUL

Well-balanced layers of carbon fiber establish a new level in performance. More snap and liveliness provide a smooth, powerful and effortless ride.



TRI-LITE LAMINATES: RESPONSIVE AND BALANCED

The perfect blend of flex and torsion control, Nitro tuned Tri-Lite Laminates with fibers running in 3 directions make for quick turning, highly responsive boards.



DIAMOND BAND

Carbon reinforcement fibers are ultra-strong yet lightweight. Tip-to-tail stringers transfer rider's input to help you drive your board and stay in control.

NITRO EXCLUSIVE TECH FEATURES

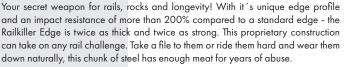




Overlaying a tighter sidecut radius in the center of the board with a larger one towards tip and tail is creating our exclusive POWERPODS which have two amazing effects: On one hand, there is extended board width under the bindings, resulting in additional edge control, especially on hard and icy surfaces as well as simply less toe and heel drag for larger boots and flatter stance angles. On the other hand, our POWERPODS make the board super reactive and fast turning once it's put on edge - while keeping it easy to control if ridden with less dynamics.



RAIL KILLER EDGE





Featured exclusively on our Doppleganger Splitboard, the Hike Pods are specifically designed to add grip under the Binding in Hiking Mode, making those icy traverses just a bit more fun.

BALLISTIC IMPACT PANEL



Kevlar© is used in bulletproof vests and body armor to protect your core. We use it in strategic places around the binding-to-board interface to protect the construction from impacts during hard landings.

SOFTRIDE FLEX

A Nitro exclusive construction: Spider web-like binding raisers allow us to make sweet soft-flexing boards for young shredders while respecting all required standards for binding insert depth and pullout strength. Featured on smaller Ripper and Muse sizes.

OLD! ASYMMETRICAL TWIN SHAPE

A Nitro original invention: already 25 years ago, we figured out that the body's ability to lean into a turn is different between toe- and heelside. So we designed the Asymmetrical Twin, a board that has a deeper heelside sidecut to compensate for the human body's inability to bend the knees in both ways :-). The Fury model is a modern interpretation in shape, construction and flex of the two asymmetrical twin boards offered back in the day.

PROGRESSIVE WIDTH

The progressive width is an exclusive feature on the Suprateam, Santoku, Cinema, SHtik and Ripper Youth. Starting out with a medium width profile at the smallest size, these boards get progressively wider as they go up in size, ensuring an ideal board-to-boot match and a perfectly balanced board for riders of every size.



BOARD SPECS SEASON 19/20

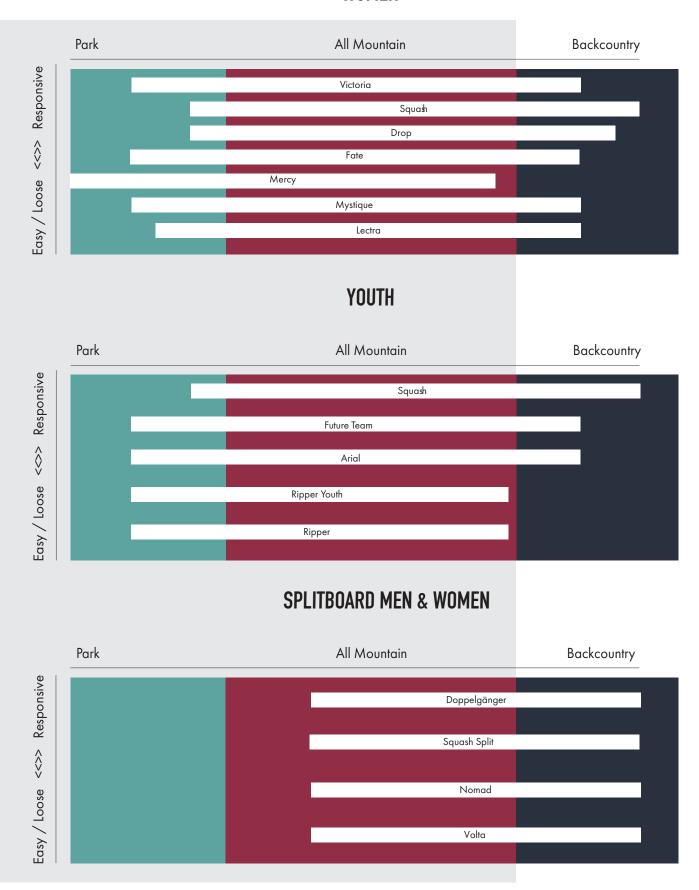
MODEL	SIZE	NOSE/TAIL WIDTH	WAIST	SIDECUT	SIDECUT TYPE	CAMBER	STANCE RANGE CM	STANCE RANGE IN	SETBACK	RIDER WEIGHT KG	RIDER WEIGHT LBS	RUNNII LENGT
MEN'S SNOWBOARDS												
THE QUIVER CANNON	173	300 / 292	255	7.7 / 6.9	Progressive	CAM-OUT	52-64	20.5-25.2	-25	70+	15.5+	1140
SLASH FURY	173 203 163		255 255 260 250 250 254 253 256 280	7.7 / 6.9 9.7 / 8.9 7.8 / 7.0 9.0/5.6 - 7.0/4.1 9.0/5.6 - 7.0/4.1 9.1 / 7.9 8.7 / 7.5 8.2 / 6.5 11.4 / 8.3 7.6 / 6.3	Progressive Dual Degressive	CAM OUT	52-64 52-64 52-64	20.5-25.2 20.5-25.2 20.5-25.2 19.7-24.4	-25 -30 -25	70+ 75+ 60+ 70+	155+ 165+ 130+	1420 1100 1120
FUSION	163 157 159	292 / 292 300 / 293	250 250 254	9.0/5.6 - 7.0/4.1 9.0/5.6 - 7.0/4.1 9.1 / 7.9	Progressive	CAM-OUT CAM-OUT CAM-OUT	50-62 48-60 50-62	18.9-23.0	0 -25	60+ 70+	155+ 130+ 155+	1090 1180
BANKER POW	154 159 154	310 / 302 304 / 295 301 / 301 292 / 292 300 / 293 298 / 291 302 / 298 340 / 291 321 / 282	253 256 280	8.7 / 7.5 8.2 / 6.5 11.4 / 8.3	Progressive Progressive	TRUE TRÜE	48-60 50-62 52-64	18.9-23.6 19.7-24.4 20.5-25.2 19.7-24.4	0 0 -25 -25 -15 -20 -20	60+ 60+ 50+	130+ 130+ 110+	1110 1150 1063
FINTWIN SPLITBOARDS DOPPLEGANGER	149 164	204 / 205	258 257		Progressive Progressive	CAM-OUT CAM-OUT	50-62	20 - 26		50+ 70+	155+	106: 1140
SQUASH SPLIT	160 163 159	302 / 293 306 / 301 301 / 295	257 256 260 255	8.2 / 7.4 8.7 / 7.8 8.4 / 7.6	Progressive	TRÜE	50.8 - 66.1 50.8 - 66.1 50.8 - 66.1	20 - 26 20 - 26 20 - 26	-25 -25 -25	60+ 70+ 60+	130+ 155+ 130+	1100 1210 1180
NOMAD	152 165 161	304 / 293 306 / 301 301 / 295 288 / 283 299 / 299 297 / 297 291 / 291	245 260	8.5 / // 8.2 / 7.4 8.7 / 7.8 8.4 / 7.6 8.0 / 7.2 10.0 / 8.0 10.0 9.5 / 7.5 / 9.5 9.0 / 7.0 / 9.0	Radial	Flat-Out	48.4 - 64.6 50.8 - 66.1 50.8 - 66.1	19 - 25 20 - 26 20 - 26	-25 -25 -25 -25 -25 -25 -25 -25	50+ 70+ 60+	110+ 155+ 130+	1120 1130 1090
ALL MOUNTAIN HIGHLANDER	156		252	9.5 / 7.5 / 9.5 9.0 / 7.0 / 9.0 8.2 / 6.8 / 5.0 / 7.1 8.1 / 6.6 / 4.8 / 7.0 7.0 / 6.0 / 7.0 6.0 / 5.0 / 6.0 6.0 / 5.0 / 6.0 6.0 / 5.0 / 6.0 7.5 / 5.5 7.5 / 5.5 7.5 / 5.5 7.5 / 7.5 / 7.5 9.6 / 7.6 9.7 / 7.8 / 7.8 9.6 / 7.6 9.7 / 7.5 8.8 / 7.7 / 8.8	Progressive	TRÜE	48.4 - 64.6	19 - 25		50+ 70+	110+	104
WOODCARVER 30YEARS LTD WOODCARVER	163 159 159	304 / 303 298 / 297 305 / 304	255 251	8.1 / 6.6 / 4.8 / 7.0	Dual Degressive	CAM-OUT	50-62 50-62 50-62	19.7-24.4 19.7-24.4	- 15 -20	60+ 65-85	155+ 130+ 145-185	1150 1120 1100
WOODCARVER	163 159 155	307/306 305/304 301/300 300/300 300/300 294/294	257 251 250	6.0 / 5.0 / 6.0 6.0 / 5.0 / 6.0 6.0 / 5.0 / 6.0	Dual Degressive	CAM-OUT	50-62 50-62 48-60	19.7-24.4 19.7-24.4 19.7-24.4 19.7-24.4 19.7-24.4 18.9-23.6 19.7-24.4	-15 -15 -20 -20 -20 -20 -15 -15	75+ 65-85 55-75	165+ 145-185 120-165	1140 1100 1063
SUPRATEAM	162 159 156	300 / 300 300 / 300 294 / 294	263 254 249	9.2 / 7.3 9.0 / 7.1 8.8 / 7.0	Progressive	TRÜE 	50-62 50-62 48-60	19.7-24.4 19.7-24.4 18.9-23.6	- 15 - 15 - 15	65-85 60-80	15.5+ 145-185 130-175	1210 1180 1160
SANTOKU	159 156	300 / 300	260 255 250	7,5 /5,5 7,5 /5,5 7,5 /5,5	Dual Degressive	TRÜE	50-62 50-62	18.9-23.6 19.7-24.4 19.7-24.4 18.9-23.6	0	70+ 65-85 60-80	155+ 145-185 130-175	106. 103. 100
PANTERA	166 163 160	307 / 303 305 / 301 303 / 300	258 257 255	9.6 / 7.6 9.5 / 7.5 9.3 / 7.3	Progressive	TRÜE	52-64 50-62 50-62	18.9-23.6 20.5-25.2 19.7-24.4 19.7-24.4	-25 -25 -25	70+ 65-85 60-80	15.5+ 145-185 130-175	106: 103: 100: 125: 123: 121:0
PANTERA W	169 166 163	321 / 317 321 / 317 319 / 315	271 272 271	9.8 / 7.8 9.6 / 7.6 9.5 / 7.5	Progressive	TRÜE	52-64 50-62 50-62 52-64 52-64 50-62	19.7-24.4 19.7-24.4 20.5-25.2 20.5-25.2 19.7-24.4 19.7-24.4	-25 -25	75+ 70+ 65-85	165+ 155+ 145-185	1280 1250 1230
MOUNTAIN	163 160 157	306 / 298 302 / 294 300 / 292	259 256 251	8.4 / 7.6 8.2 / 7.4 8.0 / 7.2	Progressive	CAM-OUT	50-62 50-62 48-60	19.7-24.4 19.7-24.4	-25 -25 -25 -25 -25 -25 -15 -15	75+ 65-85 55-75	165+ 145-185 120-165	1180 1150 1120
MOUNTAIN X GRIF	163 160 157	321 / 317 321 / 317 319 / 315 306 / 298 302 / 294 300 / 292 306 / 298 302 / 294 300 / 292 306 / 301 301 / 295 295 / 289	259 256	8.4 / 7.6 8.2 / 7.4	Progressive	CAM-OUT	50-62 50-62 48-60	18.9-23.6 19.7-24.4 19.7-24.4	- 15 - 15	75+ 65-85 55-75	165+ 145-185 120-165	1180 1150 1120
SQUASH	163 159 153	306 / 301 301 / 295	260 255	8.7 / 7.8 8.4 / 7.6	Progressive	TRÜE	50-62 50-62 48-60	19.7-24.4 19.7-24.4	-25 -25	70+ 60+ 50+	155+ 130+	1210 1180
TEAM EXPOSURE	162 159 157	295 / 289 295 / 295 295 / 295	251 254 252	12.8/8.1/12.8 11.7/7.3/11.7	Dual Degressive	TRÜE	50-62 50-62 48-60	19.7-24.4 18.9-23.6 19.7-24.4 19.7-24.4 18.9-23.6 19.7-24.4	-15 -15 -15 -25 -25 -25 -15 -15	70+	110+ 155+ 145-185 130-175	1120 1210 1180
	155 152 165	295 / 295 293 / 295 293 / 293 291 / 291 289 / 289 313 / 313 311 / 311 309 / 309 307 / 307 295 / 295 295 / 295	260 2550 2570 2577 2771 2771 259 256 251 256 251 257 259 256 251 259 248 272 248 272 264 264 254 255 254	7.5 / 7.5 9.5 / 7.5 9.5 / 7.5 9.8 / 7.8 9.8 / 7.8 9.8 / 7.8 9.4 / 7.6 8.0 / 7.2 8.0 / 7.2 8.1 / 7.6 8.0 / 7.2 8.7 / 7.8 8.0 / 7.2 8.7 / 7.8 8.0 / 7.2 8.7 / 7.8 8.0 / 7.2 8.0 / 7.2 11.7 / 7.3 / 11.7 11.3 / 7.3 / 11.3 11.5 / 7.6 & 10.7 12.8 / 8.1 / 12.8 11.7 / 7.3 / 11.7 11.3 / 7.3 / 11.3 11.5 / 7.6 & 10.7 12.4 / 8.8 / 12.4 12.8 / 8.1 / 12.8 11.7 / 7.3 / 11.7 11.3 / 7.3 / 11.3 11.5 / 7.3 / 11.7 11.3 / 7.3 / 11.3 11.5 / 7.3 / 11.7 11.5 / 7.3 / 11.7 11.7 / 7.3	Dual Degressive	TRÜE	48-60 48-60 52-64	18.9-23.6 18.9-23.6 18.9-23.6 20.5-25.2 19.7-24.4	- 15 - 15 - 15 - 15	65-85 60-80 55-75 50-70 75+	120-165	1170 1160 1140 1240
TEAM EXPOSURE W	162 159 157	311 / 311 309 / 309	270 266	12.8/8.1/12.8 11.7/7.3/11.7	Dual Degressive	IKUL	50-62 50-62 48-60	19.7-24.4 19.7-24.4	- 15 - 15 - 15 - 15	70+ 65-85 60-80	165+ 155+ 145-185 130-175	1210 1180
TEAM EXPOSURE GULLWING	162 159 157	307 / 307 295 / 295 295 / 295	254 254 252	11.3/7.3/11.3 12.8/8.1/12.8 11.7/7.3/11.7	Dual Degressive	GULLWING	50-62 50-62 48-60	19,7-24.4 18,9-23.6 19,7-24.4 19,7-24.4 18,9-23.6 18,9-23.6 20,5-25.2 19,7-24.4 19,7-24.4	- 15 - 15 - 15 - 15	70+	155+ 145-185 130-175	1170 1210 1180
GULLWING	157 155 152 165	295 / 295 295 / 295 293 / 293 291 / 291 289 / 289 313 / 313	248 246	11.0/7.2/11.0 10.7/6.8/10.7			48-60 48-60 48-60 52-64	18.9-23.6 18.9-23.6 18.9-23.6	- 15 - 15 - 15 - 15	65-85 60-80 55-75 50-70	120-165	1170 1160 1140
TEAM EXPOSURE W	165 162 159 157	313 / 313 311 / 311 309 / 309 307 / 307	272 270 266	12.4/8.8/12.4 12.8/8.1/12.8 11.7/7.3/11.7	Dual Degressive	GULLWING	52-64 50-62 50-62 48-60	20.5-25.2 19.7-24.4 19.7-24.4	- 15 - 15 - 15 - 15	75+ 70+ 65-85 60-80	165+ 155+ 145-185 130-175	1240 1210 1180
GULLWING	157 162 159 157	295 / 295	248 246 272 270 266 264 254 252 250	11.3/7.3/11.3 12.8/8.1/12.8 11.7/7.3/11.7	Dual Degressive	TRÜE	48-60 50-62 50-62 48-60	19.7-24.4	- 15 - 15 - 15 - 15	60-80 70+ 65-85	130-175 155+ 145-185 130-175	11 <i>7</i> 0 1210 1180
TEAM	157 155 152 165	293 / 293 293 / 293 291 / 291 289 / 289 313 / 313 311 / 311 309 / 309	2/18	11.3/7.3/11.3 11.0/7.2/11.0 10.7/6.8/10.7			48-60 I	18.9-23.6 18.9-23.6 18.9-23.6 20.5-25.2 19.7-24.4	- 15 - 15 - 15 - 15	70+ 65-85 60-80 55-75 50-70	130-175 120-165 110-155	1170 1160 1140
	165 162 159 157	313 / 313	246 272 270	12.4/8.8/12.4 12.8/8.1/12.8	Dual Degressive	TRÜE	48-60 52-64 50-62 50-62	20.5-25.2 19.7-24.4	- 15 - 15 - 15 - 15	70+	165+ 155+ 145-185	1240 1210 1180
TEAM W	157 162	307 / 307 295 / 295 295 / 295	266 264 254		Dual Degressive	GULLWING	48-60 50-62	18.9-23.6 19.7-24.4 19.7-24.4	- 15 - 15 - 15	65-85 60-80 70+ 65-85	130-175 155+ 145-185	1170 1210 1180
TEAM GULLWING	157	293 / 293 291 / 291 289 / 289 313 / 313	250 248	11.3/7.3/11.3			48-60 48-60	18.9-23.6 18.9-23.6	-15	60-80 55-75	130-175 120-165 110-155	1170
	155 152 165 162 159 157	313 / 313 311 / 311	272 270	12.4/8.8/12.4 12.8/8.1/12.8	Dual Degressive	GULLWING	48-60 48-60 52-64 50-62 50-62 48-60	20.5-25.2 19.7-24.4	-15 -15 -15 -15	63-83 60-80 55-75 50-70 75+ 70+ 65-85 60-80	165+	1140 1240 1210 1180 1170
TEAM W GULLWING	157 159	311 / 311 309 / 309 307 / 307 304 / 304 298 / 298 296 / 296	264 256	1.9/9.1/1.2/ 1.3/7.3/11.3/ 11.3/7.3/11.3/ 11.3/7.3/11.3/ 10.7/8.10.7/ 12.8/8.1/12.4 12.8/8.1/12.4 12.8/8.1/12.4 12.8/8.1/12.4 12.4/8.8/12.4 13.7/7.3/11.3/ 13.7/7.3/11.3/	Dual Degressive	CAM-OUT		18.9-23.6 18.9-23.6 18.9-23.6 18.9-23.6 19.7-24.4 19.7-24.4 18.9-23.6 19.7-24.4 18.9-23.6 20.5-25.2 19.7-24.4 19.7-24.4 19.7-24.4 19.7-24.4 18.9-23.6 19.7-24.4 19.7-24.4 19.7-24.4 18.9-23.6 19.7-24.4 19.7-24.4 19.7-24.4 19.7-24.4 19.7-24.4 19.7-24.4 19.7-24.4 19.7-24.4	-15 -15 -15 -15	60-80 65+	155+ 145-185 130-175 145+	1170
DROPOUT	159 156 153 171 167 163	298 / 298 296 / 296 326 / 325	252 248 274	7.0 / 4.1 / 7.0 7.0 / 4.1 / 7.0 8.0 / 4.8 / 8.0	Dual Degressive	CAM-OUT	48-60 48-60 52-64 52-64 50-62	18.9-23.6 18.9-23.6 20.5-25.2	- 15 - 15 - 15 - 15	65+ 55-75 50-70 75+	120-165 110-155 165+ 165+	1090 1060 1040 1180 1150
MAGNUM	163 159	326 / 325 324 / 323 321 / 320 317 / 316 307 / 306	2/2 270 268	7.5 / 4.8 / 7.5 7.0 / 4.1 / 7.0 7.0 / 4.1 / 7.0	2 15	C4::-	52-64 50-62 50-62	20.5-25.2 19.7-24.4 19.7-24.4	- 15 - 15 - 15 - 15	75+ 75+ 75+ 65-85	165+	
	159 161 158 155 152 162	304 / 303	256 255 252	7.0 / 4.1 / 7.0 7.0 / 4.1 / 7.0 7.0 / 4.1 / 7.0	Dual Degressive	CAM-OUT	50-62 50-62 50-62 48-60	19.7-24.4 19.7-24.4 18.9-23.6	- 15 - 15 - 15 - 15	65-85 70+ 65+ 55-75 50-70 70+	145-185 155+ 145+ 120-165 110-155	1120 1090 106
SMP	152 162 159	298 / 297 296 / 295 314 / 314 302 / 302	248 267 256	6.0 / 4.0 / 6.0 8.0 7.8	Radial	GULLWING	48-60 48-60 50-62 50-62	18.9-23.6 19.7-24.4 19.7-24.4	- 15 - 15 - 15 - 15	50-70 70+ 65-85	155+	1090 1120 1090 1060 1040 1200 1170
CINEMA	159 155 152 162 158 155 155 165 163 159 156 162	314 / 314 302 / 302 298 / 298 290 / 290 304 / 304 300 / 302 300 / 300 298 / 298 320 / 320 318 / 318	254 246 258	7.6 7.2 8.4	Radial	FLATOUT	48-60 48-60 50-62 50-62 48-60	18.9-23.6 18.9-23.6 19.7-24.4	- 15 - 15 - 15 - 15	65-85 55-75 50-70 70+	120-165 110-155	
PRIME	158 155 152	302/302 300/300 298/298	256 254 252	8.4 7.8 7.6 7.2 8.6 8.4			50-62 48-60 48-60	19.7-24.4 18.9-23.6 18.9-23.6	- 15 - 15 - 15 - 15	65-85 55-75 50-70 75+ 70+	155+ 145-185 120-165 110-155	1210 1170 1150 1120
RED	165 163	320 / 320 318 / 318 316 / 314	274 272 272	8.6 8.4 7.8	Radial	FLATOUT	48-60 52-64 50-62 50-62	20.5-25.2 19.7-24.4	- 15 - 15 - 15 - 15	75+ 70+	165+ 155+	1120 1230 1210
PRIME W RED	156 162	314 / 314 304 / 304	268 258	7.8 7.6 8.4	Radial	FLATOUT	48-60 50-62	18.9-23.6 19.7-24.4	- 15 - 15 - 15	65-85 60-80 70+	145-185 130-175 155+	1170 1150 1210
PRIME PAINT	158 155 152 165 163 159	316 / 316 316 / 316 314 / 314 304 / 304 300 / 300 298 / 298 320 / 320 318 / 316 316 / 316 314 / 314	250 248 248 264 264 252 264 254 272 272 268 255 252 248 254 255 252 248 254 255 252 248 255 252 267 254 256 256 256 256 256 256 256 256 256 256	7.8 7.6 7.2	D !: 1	FLATOUT	50-62 48-60 48-60	19.7-24.4 18.9-23.6 18.9-23.6 20.5-25.2 19.7-24.4 19.7-24.4 19.7-24.4 19.7-24.4 19.7-24.4 18.9-23.6 18.9-23.6 18.9-23.6 18.9-23.6 18.9-23.6	- 15 - 15 - 15	65-85 55-75 50-70	145-185 120-165 110-155	1170 1150 1120 1230 1210
PAINI	163	318 / 318	272	8.6 8.4 7.8	Radial	FLATOUT	52-64 50-62 50-62	20.5-25.2 19.7-24.4	- 15 - 15 - 15	75+ 70+ 65-85	165+ 155+ 145-185	1230

MODEL	SIZE	NOSE/TAIL WIDTH	WAIST WIDTH	SIDECUT	SIDECUT TYPE	CAMBER	STANCE RANGE CM	STANCE RANGE IN	SETBACK	RIDER WEIGHT KG	RIDER WEIGHT LBS	RUNNING LENGTH
MEN'S SNOWBOARDS	_	_			_	_	_	_	_	_	_	
PARK BEAST X VOLCOM	158 294 / 294 157 298 / 298 155 290 / 290 151 284 / 284	294 / 294 298 / 298 290 / 290	250 254 247	8.2 8.1 <u>8</u> .0	Radial	TRÜE	50-62 48-60 48-60 18.9-23.6 18.9-23.6	0	60-80 65-85 55-75	130-175 145-185 120-165	1170 1160 1150	
BEAST	158 157 155	294 / 294 298 / 298 290 / 290	247 241 250 254 247	8.0 7.5 8.2 8.1 8.0 7.5	Radial	TRÜE	46-58 50-62 48-60 48-60	18.1-22.8 19.7-24.4 18.9-23.6 18.9-23.6 18.1-22.8	0 0 0	50-70 60-80 65-85 55-75	110-155 130-175 145-185 120-165	1110 1170 1160 1150
ті	151 158 155 152	284 / 284 294 / 294 292 / 292 288 / 288 287 / 287	241 252 250 246	8.6 8.2 7.8	Radial	CAM-OUT	46-58 50-62 48-60 48-60	19.7-24.4 18.9-23.6 18.9-23.6	0 0 0	50-70 65+ 60-80 55-75	110-155 145+ 130-175 120-165	1110 1090 1060 1040
TI W	152 149 158 155 152 157	307 / 307 305 / 305 301 / 301	245 266 264 260	7.4 8.6 8.2 7.8	Radial	CAM-OUT	46-58 50-62 48-60 48-60	18.1-22.8 19.7-24.4 18.9-23.6 18.9-23.6	0 0 0	50-70 65+ 60-80 55-75	110-155 145+ 130-175 120-165	1020 1090 1060 1040
/SHTIK/	157 154 151 149	304/304 294/294 288/288 287/287	262 252 246 245 254	7.8 12.0/8.8/12.0 12.0/8.0/12.0 12:0/8.0/12.0 12.0/8.8/12.0	Dual Degressive	CAM-OUT	48-60 48-60 46-58 46-58	18.9-23.6 18.9-23.6 18.1-22.8 18.1-22.8	0 0 0	65+ 60-80 55-75 55-75	145+ 130-175 120-165 120-165	1210 1180 1150 1130
CHEAP THRILLS (EX GOOD TIMES)	154 151 149 157 155 152 148 157	295 / 295 293 / 293 289 / 289 287 / 287	252 248 247	8.8 8.6 8.3 8.0	Radial	FLATOUT	48-60 48-60 48-60 46-58	18.9-23.6 18.9-23.6 18.9-23.6 18.1-22.8 18.9-23.6	0 0 0	65+ 60-80 55-75 50-70	145+ 130-175 120-165 110-155	1100 1080 1070 1040
CHEAP THRILLS W (EX GOOD TIMES)	157 155	305 / 305 303 / 303	264 262	8.8 8.6	Radial	FLATOUT	48-60 48-60	18.9-23.6 18.9-23.6	0	65+ 60-80	145+ 55+	1100 1080

WOMEN'S SNOWBOARD	S											
SPLITBOARDS SQUASH SPLIT VOLTA ALL MOUNTAIN	148 151	282 / 277 281 / 281	240 242	7.9 / 7.1 8.5 / 6.5 / 8.5	Progressive Radial	TRÜE FLATOUT	45.8 - 61.1 48.4 - 64.6	18-24 19 - 25	-20 -25	50-70 50+	110-155 110+	1100 1020
VICTORIA	155 152 149	287 / 287 285 / 285 281 / 281 275 / 275 288 / 283 282 / 277	244 242 238	8.5 / 7.5 8.3 / 7.3 8.1 / 7.1 7.9 / 6.9 8.0 / 7.2	Progressive	TRÜE	46-58 46-58 46-58 44-56	18.1-22.8 18.1-22.8 18.1-22.8 17.3-22.0	-15 -15 -15	50+ 45-65 -65 -65	110+ 100-145 -145 -145	1160 1140 1120 1090
SQUASH	146 152 148	288 / 283 282 / 277	234 245 240	7.9 / 6.9 8.0 / 7.2 7.9 / 7.1	Progressive	TRÜE	46-58 46-58	18.1-22.8 18.1-22.8	-25	55+ 50-70	120+ 110-155	1180
DROP	152 149 146	285 / 284	243 239 235	6.0 / 4.0 / 6.0 6.0 / 4.0 / 6.0 6.0 / 4.0 / 6.0	Dual Degressive	CAM-OUT	46-58 44-56 42-54	18.1-22.8 17.3-22.0 16.5-21.3	-15 -25 -25 -20 -20 -20	50-70 45-65 -60	110-155 100-145 -130	1040 1020 990
FATE	153 150 147	290 / 290 288 / 288 286 / 286	242 241 239 236	8.0 / 7.0 / 8.0 7.8 / 6.8 / 7.8 7.6 / 6.4 / 7.6	Dual Degressive	CAM-OUT	46-58 46-58 42-54	18.1-22.8 18.1-22.8 16.5-21.3	-15 -15 -15	55+ 45-65 -65	120+ 100-145 -145	1150 1120 1090
MYSTIQUE	144 155 152 149 146	282 / 282 292 / 292	246 242 238 234	7.4 / 6.1 / 7.4 7.6 7.2 6.8 6.5	Radial	GULLWING	42-54 46-58 46-58 44-56 42-54	16.5-21.3 18.1-22.8 18.1-22.8 17.3-22.0 16.5-21.3	-15 -15 -15 -15 -15 -15 -15 -15	-65 55+ 55+ 50-70 45-65	-145 120+ 120+ 110-155 100-145	1060 1150 1120 1090 1070
LECTRA	142 152 149 146 142 138	284 / 284 280 / 280 276 / 276 292 / 292 284 / 284 280 / 280 276 / 276 272 / 270	230 246 238 234 230 226	6.2 7.6 6.8 6.5 6.2 6.0	Radial	FLATOUT	42-54 46-58 42-54 42-54 42-54 42-54	16.5-21.3 18.1-22.8 16.5-21.3 16.5-21.3 16.5-21.3 16.5-21.3	- 15 - 15 - 15 - 15 - 15 - 10	40-60 55+ 50-70 45-65 -60 -55	90-130 120+ 110-155 100-145 -130 -120	1040 1150 1090 1070 1040 1000
PARK MERCY	149 146 142	279 / 279 276 / 276 274 / 274	238 234 232	9.4 / 6.9 / 9.4 8.9 / 6.5 / 8.9 8.5 / 6.1 / 8.5	Dual Degressive	CAM-OUT	46-58 44-56 42-54	18.1-22.8 17.3-22.0 16.5-21.3	0 0 0	50-70 45-65 -65	110-155 100-145 -145	1020 990 960

YOUTH / KIDS SNOWBO	APDS											
1001117 KIDS SKOWE	JAN DO											
SQUASH	142 137	282 / 277 273 / 267 285 / 285	242 235	7.4 / 6.6 7.2 / 6.4	Progressive	TRÜE	46-58 44-56	18.1-22.8 17.3-22.0	-20 -20	40-60 35-55	90-130 75-120	1040
FUTURE TEAM X TRANSFORMERS	146 142 138	285 / 285 283 / 283 275 / 275	246 244 237	7.6 7.1	Radial	CAM-OUT	46-58 46-58 44-56	18.1-22.8 18.1-22.8 17.3-22.0	0 0	45-65 40-60 35-55	100-145 90-130 75-120	990 960 940 990
FUTURE TEAM	146 142	285 / 285 283 / 283	246 244	6.8 7.6 7.1	Radial	CAM-OUT	46-58 46-58	17.3-22.0 18.1-22.8 18.1-22.8 17.3-22.0	0	45-65 40-60	100-145 90-130	960
ARIAL	138 146 142 138	273 / 273 269 / 269	237 234 230	6.8 7.6 7.1	Radial	CAM-OUT	44-56 42-54 42-54	17.3-22.0 16.5-21.3 16.5-21.3	0	35-55 45-65 40-60	75-120 100-145 90-130	940 990 960
RIPPER YOUTH	149	263 / 263 299 / 299 293 / 293	225 256 250	6.8 7.5 7.3	Radial	FLAT-OUT	42-54 48-60 46-58	16.5-21.3 16.5-21.3 16.5-21.3 16.5-21.3 18.9-23.6 18.1-22.8 18.1-22.8	0 0 0	35-55 50+ 45-65	75-120 110+ 100-145	940 1120 1070
	146 142 137 132	293 / 293 281 / 281 271 / 271 261 / 261	241 232 224	7.2 7.1 7.0			46-58 44-56 42-54	18.1-22.8 17.3-22.0 16.5-21.3 16.5-19.7	0 0 0	40-60 35-55 30-50	90-130 75-120 65-110	1040 1000 960
RIPPER	126 121 116	251 / 251 246 / 246	218 216 214	6.9 6.9 6.8	Radial	FLAT-OUT	42-50 40-48 38-46	16.5-19.7 15.8-18.9 15.0-18.1 13.4-16.5	0	25-45 20-40 20-40	55-100 45-90 45-90	960 900 850 800
	106 96	241 / 241 231 / 231 221 / 221	210 205 199	6.7 6.6 6.4			34-42 30-38 26-34	11 8-15 0	0 0 0	-35 -30 -25	-75 -65 -55	800 700 600 500 1000
SPIRIT	86 137 132	211 / 211 271 / 271 261 / 261	232 224 218	7.1 7.0 6.9	Radial	FLAT-OUT	44-56 42-54 42-50	10.2-13.4 17.3-22.0 16.5-21.3 16.5-19.7 15.8-18.9	0 0 0	35-55 30-50 25-45	75-120 65-110 55-100	1000 960 900
	126 121 116	251 / 251 246 / 246 241 / 241	216 214	6.9 6.8 6.7			40-48 38-46	15.8-18.9 15.0-18.1	0	20-40 20-40	45-90 45-90	850 800
	106 96 86	231 / 231 221 / 221 211 / 211	210 205 199	6.7 6.6 6.4			34-42 30-38 26-34	15.0-18.1 13.4-16.5 11.8-15.0 10.2-13.4	0 0 0	-35 -30 -25	-75 -65 -55	700 600 500

WOMEN





BINDING TECH

SFASON 19/20

SPECIAL FEATURES

1 AIR DAMPENING

The lightest shock absorbing technology on the planet sucks up hard landings and keeps your heels from getting bruised. This noticeable difference in ride and comfort does not sacrifice any response and control.

2 2x4 MINI DISC

Evolution at its peak! Smaller foot print and less impact on the boards natural flex, Nitro's mini disk sets the standard in disk functionality. The new snap feature lets you choose and lock in your binding angle before you mount your bindings - set it once, never lose it again!

3 3° CANTED FOOTBED

Puts your knees and body in the most natural and ergonomic position on the board. Stay out longer and ride longer!

4 REINFORCED RATCHETS AND CONNECTORS

Over-molded stainless steel cables inside of the ratchets and connector straps – no more stretch, no more breaks.

5 ÜBER GRIP TOE STRAP by Vibram®



Co-developed with VIBRAM®, known for their high performance rubber outsoles, we designed a toe strap that combines the shape and feel of our B.E.S.T. Convertible toe strap concept with the sticky Xstrek rubber from VIBRAM®. The strap adapts to any boots toe box shape while the rubber keeps the strap in place, no matter how hard you stomp your landing, whether it's wet or freezing.

6 FORGED ALUMINUM SPEEDWHEEL BUCKLES

The strongest and lightest aluminium lever combined with the smoothness of a polymer Speedwheel. These buckles work like a dream and last forever- No stripping, no slipping!

Z EASY ENTRY BUCKLES AND RATCHETS

These S-curved ratchet straps stay out of your way when stepping into the binding. The wide-mouth buckle funnel helps you guide the ratchet for an ultra fast, precise bite of your buckles.

8 PREMIUM HOLD ANKLE STRAP

Welcome to the peak of comfort and control. The straps larger outline evenly distributes the power and optimizes the fit. It's built with a 35° density thermo-foam padding for maximum cushioning and a 3D molded spine for secure hold and top level response.

Featured on Machine and Poison

NITRO STRAP TECH

B.E.S.T CONVERTIBLE TOE STRAP

No matter if you like your toe strap to run over the top and in front of your boot, our toe strap fits seamless to every boot and provides you with a secure and snug fit.

PREMIUM LOCKED DOWN ANKLE STRAP

The Premium Locked Down ankle strap is designed for maximum response and control while constructed with 45° density thermo-foam for comfort, fiber-reinforced 3D spine for performance and shaped asymmetric for ultimate fit.

Featured exclusively on the Phantom Carver and Team Pro.

PREMIUM COMFORT ANKLE STRAP

Developed to offer the perfect blend of response and comfort. The 3D thermoform padding and internal 3D spine deliver response and performance while the 35° density foam adds supreme comfort.

Featured on Phantom, Team, Zero, IVY, Cosmic

PERFECT FIT ANKLE STRAP

Our most durable and trusted strap, with a slim fitting and comfortable 25° density foam, durable piping around the edges and internal 3D spine for perfect fit.

Featured on Rambler, Staxx, Charger, Rythm

FLEX WINDOWS

A large, center cut-out that makes the straps ultra-pliable and conforming to your boot shape. Coupled with the 3D molded internal frame for extra strength, this lightweight construction offers solid foothold and lasting support by eliminating all pressure points.

BOARD SAVER TECHNOLOGY

The corners on the base plate of the bindings are rounded to reduce a hard friction point where the binding and board meet. The rounded corners underneath the binding allow the board to flex more naturally around the binding base tray as well, allow for a more natural ride and less stress to the board in these areas.

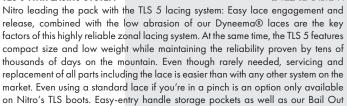




BOOT TECH

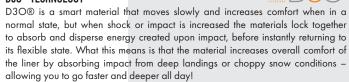
NITRO BOOTS TECH FEATURES

TLS 5 TWIN LACING SYSTEM



D30® TECHNOLOGY

on the market.



system for an easier entry and exit round off the most developed dual lacing system

AIR DAMPENING

Our trusted AIR suspension technology is now featured on even more models. The best shock absorbing technology on the planet sucks up hard landings and keeps your heels from getting bruised. This noticeable difference in ride and comfort does not compromise response or control.

ARMORED SHELL

To give our Select and Select Clicker® boots more support and response, we have designed an internal molded shell. This anatomically shaped and 3D molded piece wraps around heel and the lateral /medial side of the foot which increases heel fit, shell stiffness and durability.

SHELL POWER STRAP

Crank down the top of your boot with this easy-to-use feature for more power distribution and response from the top down.

FLEX LINK DESIGN

A flexible panel at the ankle between the upper and lower shell ensures an even flexing, responsive boot without bulk.

VIBRAM® OUTSOLE MADE OF ICETREK™ VIBRAM® COMPOUND

Developed to provide improved grip on icy and snow surfaces, IcetrekTM Vibram® compound allows you to hike safely in cold climates. IcetrekTM Vibram® compound will not scratch or damage interior floors or absorb liquids or dirt, while offering grip and traction on icy surfaces. Usable in all seasons, it represents the best solution for every condition encountered from the Equator to the North Pole. The softness allows the compound to adhere to smooth surfaces and to support aggressive draws to improve traction on challenging terrain. In conjunction with sole design that's utilizing small pointed lugs and a large supporting surface, Vibram® soles realized in IcetrekTM Compound provide superior cold-weather performance.

VIBRAM® OUTSOLE POWERED BY VIBRAM® ARCTIC GRIP™ Technology

advanced cold weather gripping system ever created by Vibram.



THERMINATOR SHIELD

This thermal layer between sole and liner will reflect your body heat and keep your feet warm all day.

ARM©REDSHELL

POWER STRAP

An anatomically shaped molded plate distributes lace pressure over the instep/ankle area: More comfort and a better, more precise fit.

INTERNAL ANKLE SUPPORT

RE/LACE LINER LOCKER

Another innovation from your friendly R&D department at Nitro: The RE/LACE Liner Locker provides easy adjustability of your inner boot lacing when your boot shell is already tightened (tied), by just pulling up on the lace handle. This allows you to (re) tighten your liner and foothold throughout the day (wherever you may find yourself on the mountain) without having to untie you boot.





THERMINATOR SHIELD

ANKLE SUPPORT

D L 5

DLS (DIRECT LACING SYSTEM)

Directly connected to the liner, the DLS also features Dyneema® loaded low-friction laces on selected models for ultimate fit and comfort.



ILS (INTERNAL LACING SYSTEM)

Our ILS system features a lacing harness firmly connected to the boot shell. This harness snugly wraps around the liner, securing it in the shell and providing precise lacing and fit. Our engineered ILS laces provide less friction and a Dyneema® core for added strength.



MOLDED TOE CAP

Precision-molded to fit our last perfectly, our molded toe cap provides more toe space and protection from toe straps worn over the tip.



Ortholite

BAIL OUT SYSTEM

Designed to make unlacing the TLS system even easier. This pull tab that is placed in the middle of the TLS lacing system on the outside of the boot allows for effortless unlacing and recording breaking speeds for taking your boots off.

ORTHOLITE FOOTBEDS

new.

Together with OrthoLite®, the World's Leading Supplier of Open-Cell Foam Insole Technology, we have developed footbeds in dual and triple density versions for different levels of support and comfort: OrthoLite® compresses less than 5% with excellent levels of shock absorption and energy return. Fit and comfort inside the boot will remain consistent for the life of the OrthoLite® product. The unique open cell structure of OrthoLite® also creates a moisture management system inside the boot by moving moisture away from the foot leaving your feet drier. When the foot is removed from the shoe any remaining moisture dries very quickly due to the airflow allowed by the open cell network in the foam. OrthoLite® contains a patented anti-microbial formulation to fight fungus, bacteria, and odor. The biocide is added during formulation so that it is linked to the foam and will not wear off or lose effectiveness over time. The Aegis anti-microbial treatment is EPA and FDA approved. OrthoLite® is extremely lightweight providing optimum performance and without adding excess weight to the boot. OrthoLite® is completely washable and will not hydrolyze. Just throw them in your washing machine and they come out like

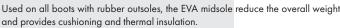
POWER TONGUE STIFFENER

For those looking for adjustable stiffness throughout the day or season, you can use our removable tongue stiffener to change between premium precision or more of a relaxed feel. From the steep and deep to the groomers you can customize your boot feel perfectly for your personal style.

EVA OUTSOLE

To reduce weight even more, we are using full EVA outsoles on selected models. While keeping weight low, the EVA also provides great impact absorption and thermal insulation.

EVA MIDSOLE





Selected EVA outsoles are reinforced with strategically placed rubber reinforcements for added resistance, traction, and durability.



EVAMIDSOLE

PANELS





BOOT TECH SEASON 19/20

RUBBER OUTSOLE

A highly effective traction pattern, combined with an abrasion resistant high-grip rubber compound provides additional sole durability and a perfect grip, no matter if you're hiking up the park or down the stairs to the bathroom...

ARMORED SPINE

We are using an anatomically shaped and 3D molded heel reinforcement to provide even boot flex and long-lasting heel fit.

MOLDED TLS LACE HANDLES

Our molded TLS lace handles provide better grip and comfort for more lacing power.

LAZY RECOVERY FOAM

OrthoLite® Lazy Recovery Foam conforms to the foot creating a comfortable, custom fit. When you remove your foot from the boot, the Lazy foam instantly rebounds to its original shape.

X-40 HIGH REBOUND

Pushing for a foam technology with higher rebound properties, OrthoLite® developed the X-40 High Rebound formulation. This first of its kind foam boosts the elasticity rating to over 40 percent and is ideal for footwear used in high impact sports.

.11 LOW DENSITY

Developed to provide a high performance, lightweight foam option, the OrthoLite® .11 density foam is ideal for footwear products that can benefit from a resilient, drier, and healthier liner.

INTERLOCK SYSTEM

Developed to help keep the liner heel in one place and eliminate any kind of heel slippage or lifting. This ladder unit helps connect the liner heel to the shell to help generated the world's best foothold. Say goodbye to heel slipping and hello to all day comfort and foothold.

NEW BOA® FIT SYSTEM (DUAL ZONE)



The dual top and bottom zonal Boa® Fit System offers zonal adjustments for the bottom section via the Boa® dial on the side of the boot, and the top section from the Boa® dial on the tongue of the boot. This zonal fit solution allows for a connected, fast, customized and durable fit, without sacrificing a tailored foothold. The system quickly loosens by pulling or tightens with pushing and turning the Boa® dials. Boa® is a registered trademark of Boa Technology Inc.

NEW BOA® FIT SYSTEM (HYBRID)



This hybrid solution offers a customizable quick and standard lace solution, from the standard laces going up the shell of the boot as usual, while the Boa® Fit System (located on the side of the boot) targets the ankle area to give an easily adjustable all-day heel hold and lasting support. Boa® is a registered trademark of Boa Technology Inc.

NEW SPINE PROTECTION (BOA® MODELS)

A flexible molded spine made of a TPR compound that is softer to allow for an even pressured lace closure and fit, while providing a medium flex and durability to the shape and spine of the boot.

NEW AUTO-POWER STRAP

An adjustable power strap located on the top part of the boot shell, that can be easily adjusted, opened and closed through a simple belt ring design. If you want a more responsive fit from the top of your boot than you tighten it, if you want a looser fit or feel than you can loosen it or remove the power-strap.

EVA MIDSOLE WITH NEW CRAMPON PROTECTION

We have designed a mid-sole that has an extra protection layer in the sensitive zones of the EVA to protect it from the impact and friction created when wearing semi-rigid crampons.

NEW HIKE 'N' RIDE CONSTRUCTION

A new construction specifically made for making the transition and performance between hike and ride mode easier and more beneficial for the rider (together with the new forward lean adjustment and auto power strap). Hike mode offers a softer flex and ride mode is a more responsive and rigid flex.

NEW ADJUSTABLE FORWARD LEAN

The customizable strap/velcro design of the boot forward lean, allows you to adjust the angle, response, and flex of the boot to allow you to interchange between a comfortable hike flex to a more responsive ride flex easily. The Adjustable Forward Lean feature is very much connected to the Auto Power Strap allowing you to blend the two features together for a smooth fit.



NITRO SALES SUPPORT DISPLAYS



These displays are to help you showcase the Nitro Products in a premium setting and to act as a "silent sales man" by grabbing the attention of our customers. These displays can be used in stores, showrooms, and other events. Built tough to withstand the daily beating in-store displays take.








Displays will be delivered without Boards, Bindings and Stickers.

NITRO BAGS





CRAFTING BAGS FOR 30 YEARS









Black Rose



Burned Olive



Grateful Pink



Indigo



Morning Mist



Tough Black



Coco



Black Noise







Indigo



Black Ros



Burned Oliv



Grateful Pink Morning



Waxed Lizard



Coco



Black Noise



Almon



Tough Black





ROVER 14 BAG

volume 14 L / size 48 x 27 x 11 cm / weight ca.760g

FEATURES

large main compartment with internal dry gear sleeve and zip pocket, hydration compatible, fleece lined sunglass and goggle pocket, ergo comfort backpanel construction with CROSS_WINDS TM ventilation, board carry system, external hiking pole stashing and gear loops, adjustable waist and chest straps, compression straps, attachment loop for LED backlight, helmet carry hammock, prepared for KOROYD EOP 1.0 back protector.



Jet Black



Deep Sea







SLASH 25 PRO BAG

volume 25 L / size 53 x 31 x 15 cm / weight ca. 1200g

FEATURES

size adjustable carry system with CROSS_WINDS TM ventilation, hydration compatible, internal dry gear sleeve and zip pocket, fleece lined goggle pocket, avalanche gear pocket, board and ski carry system, external hiking pole stashing and gear loops, adjustable waist and chest straps, compression straps, helmet carry hammock, prepared for KOROYD EOP 1.0 back protector





Jet Black

Deep Sea







CARGO 159 & 169

159 features: volume 49, L, size 159 x 33 x 10 cm 169 features: volume 52 L, size 169 x 33 x 10 cm

FEATURES

fits up to 3 boards, reinforced/padded stress points, external tool zip pocket, ergo comfort shoulder strap, compression straps









APPAREL SEASON 19/20





Black Heather

APRES HOODIE

Men's Hoodie

FEATURES

Men's regular fit hooded pull over with kangaroo pocket, draw-cord hood adjusts, rib hem and cuffs, Nitro water base screen print and woven hem label.

100% Cotton (Stone Grey); 97% Cotton, 3% Polyester Fabric:

(Black Heather) 310g brushed Fleece

Sizes: xs, s, m, l, xl



Stone Gey

ICON ZIP Men's Zip Hoodie

Men's regular fit hooded zip pull over with kangaroo pocket, drawcord hood adjusts, rib hem and cuffs, Nitro water base screen print and woven hem label.

100% Cotton, 310g brushed Fleece Fabric:

Sizes: xs, s, m, l, xl



Heather Grey



Black

LIFT CREW

Men's Crew Neck

FEATURES

Men's regular fit crew neck pull over with rib hem and cuffs, Nitro high-density print and woven hem label

Fabric: 100% Cotton, 310g brushed Fleece

Sizes: xs, s, m, l, xl



White

Black Heather

WEEKEND CREW

Men's Crew Neck

FEATURES

Men's regular fit crew neck pull over with rib hem and cuffs, Nitro water base screen print on chest and down the sleeves, woven hem label.

100% Cotton (White); 97% Cotton, 3% Polyester (Black Fabric:

Heather) 310g brushed Fleece

Sizes: xs, s, m, l, xl





BRO TEE

Men's T-shirt

FEATURES

Men's regular fit t-shirt with Nitro water base screen print and woven hem wrap label.

100% Cotton, 160g Jersey Fabric:

Sizes: xs, s, m, l, xl



Vintage Black

ZERO WORRIES TEE Men's T-shirt

FEATURES

Men's regular fit t-shirt with Nitro water base screen print and woven hem wrap label.

Fabric: 100% Cotton, 160g Jersey

Sizes: xs, s, m, l, xl



1990 TEE

Men's T-shirt

Men's regular fit t-shirt with Nitro water base screen print and woven hem wrap label.

100% Cotton, 160g Jersey Fabric:

Sizes: xs, s, m, l, xl



FUTURE TEE

Men's T-shirt

FEATURES

Men's regular fit t-shirt with Nitro sublimation print and woven hem wrap label.

100% Cotton, 160g Jersey Fabric:

Sizes: xs, s, m, l, xl

APPAREL SEASON 19/20





Heather Gey **GIRL TALK HOODIE**

Women's Hoodie

Men's regular fit hooded pull over with kangaroo pocket, draw-cord hood adjusts, rib hem and cuffs, Nitro water base screen print and woven hem label.

100% Cotton (Stone Grey); 97% Cotton, Fabric:

3% Polyester (Black Heather), 310g brushed Fleece

Vintage Black

Sizes: xs, s, m, l, xl

BLOCK TEE

Men's T-shirt

FEATURES

Men's regular fit t-shirt with color block, Nitro water base screen print and woven hem wrap label.

100% Cotton, 160g Jersey Fabric:

Sizes: xs, s, m, l, xl



SUMMIT CREW

Women's Crew Neck

FEATURES

Women's cropped crew neck pull, slightly oversized fit, with rib cuffs, Nitro water base screen print on chest and down the sleeves and woven hem label.

Fabric: 100% Cotton, 310g brushed Fleece

Size: xs, s, m, l



Oxblood Melange





Vintage Black

LUX TEE Women's Tee

FEATURES

Women's loose fit t-shirt with small Nitro chest embroidery and woven hem wrap label.

100% Cotton, 160g Jersey xs, s, m, l Fabric:

Size:

BELLA TEEWomen's Tee

FEATURES

Women's loose fit t-shirt with Nitro water base screen print and woven hem wrap label.

100% Cotton, 160g Jersey xs, s, m, l Fabric:

Sizes:





